Co-operators Income Portfolio

December 31, 2023 Co-operators Life Insurance Company



Quick Facts

Date fund created:	October 1, 2003
Total value on December 31, 2023:	\$103,928,000
Net Asset Value Per Unit:	\$159.62
Number of Units Outstanding:	866,755
Management Expense Ratio (MER):	2.79%
Portfolio Turnover Rate at December 31, 2023:	69.57%
Minimum Investment:	\$25

Co-operators Life Insurance Company

What does the Fund invest in?

This fund invests in Canadian government and corporate bonds and equities of medium to large sized Canadian and foreign companies.

Top 10 Holdings

Portfolio Manager:

Co-operators Canadian Fixed Income Fund	30.01%
Co-operators BlackRock Canada Universe Bond Index Fund	30.01%
Co-operators Fidelity Canadian Bond Fund	19.99%
Co-operators Mawer Canadian Equity Fund	5.01%
Co-operators Canadian Equity Fund	5.01%
Co-operators Mawer International Equity Fund	4.99%
Co-operators U.S. Equity Fund	2.49%
Co-operators BlackRock U.S. Equity Index Fund	2.49%

The top 10 investments make up 100.00% of the fund. Total number of investments: 8

Investment Segmentation

At December 31, 2023



How has the Fund performed?

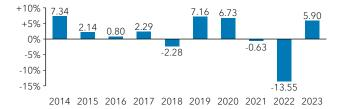
This section tells you how the fund has performed over the past 10 year(s). Returns are after the MER has been deducted. It is important to note that this does not tell you how the fund will perform in the future.

Average Return

A person who invested \$1,000 in the fund 10 year(s) ago now has \$1,149.42. This works out to an average of 1.40% per year.

Year-by-year Returns

This chart shows how the fund has performed in each of the past 10 year(s). In the last 10 year(s) the fund was up in value 7 year(s) and down in value 3 year(s) of the 10.



How risky is it?

The value of your investments can go down. Please see the Information Folder for further details.



Are there any guarantees?

Co-operators Income Portfolio

Co-operators Life Insurance Company | December 31, 2023



Who is this Fund for?

For investors seeking a diversified portfolio with a strong weighting towards income-producing Canadian bonds. Investors should be comfortable with small ups and downs of the market.

How much does it cost?

The following shows the fees and expenses you could pay to buy, own and sell units of the fund.

1. Surrender Charges

Surrender Charge Option	What you pay		How it works
Back-end load	If you sell all of your funds in:		The deferred sales charge is a set rate. It is deducted from the amount that you sell.
	Less than 2 years	5%	When you make a deposit, Co-operators pays your financial advisor a commission of 3%.
	2, but less than 3	4%	If you have an RRSP or non-registered account you can withdraw 10% of the value of the units
	3, but less than 4	3%	of your segregated funds at December 31 without paying a deferred sales charge.
	4, but less than 5	2%	You can switch to units of other funds under the policy without paying a deferred sales charge.
	5, but less than 6	1%	
	After 6 years	0%	

There are no deferred sales charges.

2. Ongoing Fund Expense

The Management Expense Ratio (MER) includes the management fee and operating expenses of the fund. The MER includes the insurance cost for the guarantee. You do not pay these expenses directly. They affect you because they reduce the return you get on your investment. For details about how the guarantee works, see your Policy and Information Folder. For details on the MER, please see the Information Folder.

Surrender Charge Option

MER (annual rate as a % of the fund value)

Back-end load 2.79%

Trailing Commission

No-load

Co-operators Life Insurance Company pays your financial advisor a trailing commission for as long as you own segregated funds. It is for the services and advice your financial advisor provides you. The annual trailing commission of 0.40% is paid from the management fee and is based on the value of your fund assets.

3. Other Fees

You may pay other fees when you sell or transfer units of the fund.

Withdrawal service fee \$25 after the first withdrawal each

calendar year

Interfund transfer fee \$20 after the fourth interfund transfer

each calendar year

What if I change my mind?

You can change your mind within two business days of the earlier of the date you received confirmation or five business days after it is mailed. You have to tell us in writing (email, fax, or letter) that you want to cancel. The amount returned will be the lesser of the amount you invested or the value of the fund if it has gone down. The amount returned only applies to the specific transaction.

You can also change your mind about subsequent transactions you make under the policy within two business days from the date you received confirmation. In this case, the right to cancel only applies to the new transaction.

For more information

The summary may not contain all the information you need. Please read the Policy and Information Folder.

Co-operators Life Insurance Company 1900 Albert Street Regina, SK S4P 4K8

Phone: 1-800-454-8061

Co-operators Balanced Income Portfolio

December 31, 2023 Co-operators Life Insurance Company



Quick Facts

Date fund created: October 1, 2003 Total value on December 31, 2023: \$169,565,000 Net Asset Value Per Unit: \$196.67 Number of Units Outstanding: 1,201,420 Management Expense Ratio (MER): 2.84% Portfolio Turnover Rate at December 31, 2023: 60.11% Minimum Investment: \$25 Portfolio Manager: Co-operators Life Insurance Company

What does the Fund invest in?

This fund invests in Canadian government and corporate bonds and debentures and equities of medium to large sized Canadian and foreign companies.

Top 10 Holdings

Co-operators Canadian Fixed Income Fund	25.01%
Co-operators BlackRock Canada Universe Bond Index Fund	25.01%
Co-operators Mawer Canadian Equity Fund	10.03%
Co-operators Canadian Equity Fund	10.02%
Co-operators Fidelity Canadian Bond Fund	9.99%
Co-operators Mawer International Equity Fund	9.97%
Co-operators U.S. Equity Fund	4.99%
Co-operators BlackRock U.S. Equity Index Fund	4.98%

The top 10 investments make up 100.00% of the fund. Total number of investments: 8

Investment Segmentation

At December 31, 2023



How has the Fund performed?

This section tells you how the fund has performed over the past 10 year(s). Returns are after the MER has been deducted. It is important to note that this does not tell you how the fund will perform in the future.

Average Return

A person who invested \$1,000 in the fund 10 year(s) ago now has \$1,322.83. This works out to an average of 2.84% per year.

Year-by-year Returns

This chart shows how the fund has performed in each of the past 10 year(s). In the last 10 year(s) the fund was up in value 8 year(s) and down in value 2 year(s) of the 10.



How risky is it?

The value of your investments can go down. Please see the Information Folder for further details.



Are there any guarantees?

Co-operators Balanced Income Portfolio

Co-operators Life Insurance Company | December 31, 2023



Who is this Fund for?

For investors seeking a diversified portfolio with a slight weighting towards income-producing Canadian bonds. Investors should be comfortable with some ups and downs of the market.

How much does it cost?

The following shows the fees and expenses you could pay to buy, own and sell units of the fund.

1. Surrender Charges

Surrender Charge Option	What you pay		How it works
Back-end load	If you sell all of your funds in:		The deferred sales charge is a set rate. It is deducted from the amount that you sell.
	Less than 2 years	5%	When you make a deposit, Co-operators pays your financial advisor a commission of 3%.
	2, but less than 3	4%	If you have an RRSP or non-registered account you can withdraw 10% of the value of the units
	3, but less than 4	3%	of your segregated funds at December 31 without paying a deferred sales charge.
	4, but less than 5	2%	You can switch to units of other funds under the policy without paying a deferred sales charge.
	5, but less than 6	1%	
	After 6 years	0%	

No-load

There are no deferred sales charges.

2. Ongoing Fund Expense

The Management Expense Ratio (MER) includes the management fee and operating expenses of the fund. The MER includes the insurance cost for the guarantee. You do not pay these expenses directly. They affect you because they reduce the return you get on your investment. For details about how the guarantee works, see your Policy and Information Folder. For details on the MER, please see the Information Folder.

Surrender Charge Option

MER (annual rate as a % of the fund value)

Back-end load 2.84%

Trailing Commission

Co-operators Life Insurance Company pays your financial advisor a trailing commission for as long as you own segregated funds. It is for the services and advice your financial advisor provides you. The annual trailing commission of 0.40% is paid from the management fee and is based on the value of your fund assets.

3. Other Fees

You may pay other fees when you sell or transfer units of the fund.

Withdrawal service fee \$25 after the first withdrawal each

calendar year

Interfund transfer fee \$20 after the fourth interfund transfer

each calendar year

What if I change my mind?

You can change your mind within two business days of the earlier of the date you received confirmation or five business days after it is mailed. You have to tell us in writing (email, fax, or letter) that you want to cancel. The amount returned will be the lesser of the amount you invested or the value of the fund if it has gone down. The amount returned only applies to the specific transaction.

You can also change your mind about subsequent transactions you make under the policy within two business days from the date you received confirmation. In this case, the right to cancel only applies to the new transaction.

For more information

The summary may not contain all the information you need. Please read the Policy and Information Folder.

Co-operators Life Insurance Company 1900 Albert Street Regina, SK S4P 4K8

Phone: 1-800-454-8061

Co-operators Balanced Growth Portfolio

Co-operators Life Insurance Company | December 31, 2023



Quick Facts

Date fund created:	October 1, 2003
Total value on December 31, 2023:	\$303,946,000
Net Asset Value Per Unit:	\$230.64
Number of Units Outstanding:	1,896,124
Management Expense Ratio (MER):	2.95%
Portfolio Turnover Rate at December 31, 2023:	51.88%
Minimum Investment:	\$25

Co-operators Life Insurance Company

What does the Fund invest in?

This fund invests in Canadian government and corporate bonds and debentures and equities of medium to large sized Canadian and foreign companies.

Top 10 Holdings

Portfolio Manager:

Co-operators Canadian Fixed Income Fund	20.01%
Co-operators BlackRock Canada Universe Bond Index Fund	20.00%
Co-operators Canadian Equity Fund	15.02%
Co-operators Mawer International Equity Fund	14.96%
Co-operators Mawer Canadian Equity Fund	10.02%
Co-operators Fidelity True North® Fund	10.02%
Co-operators U.S. Equity Fund	4.99%
Co-operators BlackRock U.S. Equity Index Fund	4.98%

The top 10 investments make up 100.00% of the fund. Total number of investments: 8

Investment Segmentation

At December 31, 2023



How has the Fund performed?

This section tells you how the fund has performed over the past 10 year(s). Returns are after the MER has been deducted. It is important to note that this does not tell you how the fund will perform in the future.

Average Return

A person who invested \$1,000 in the fund 10 year(s) ago now has \$1,478.34. This works out to an average of 3.99% per year.

Year-by-year Returns

This chart shows how the fund has performed in each of the past 10 year(s). In the last 10 year(s) the fund was up in value 8 year(s) and down in value 2 year(s) of the 10.



How risky is it?

The value of your investments can go down. Please see the Information Folder for further details.



Are there any guarantees?

Co-operators Balanced Growth Portfolio

Co-operators Life Insurance Company | December 31, 2023



Who is this Fund for?

For investors seeking a diversified portfolio with a slight weighting towards Canadian and foreign equities. Investors should be comfortable with some ups and downs of the market.

How much does it cost?

The following shows the fees and expenses you could pay to buy, own and sell units of the fund.

1. Surrender Charges

Surrender Charge Option	What you pay		How it works
Back-end load	If you sell all of your funds in:		The deferred sales charge is a set rate. It is deducted from the amount that you sell.
	Less than 2 years	5%	When you make a deposit, Co-operators pays your financial advisor a commission of 3%.
	2, but less than 3	4%	
	3, but less than 4	3%	of your segregated funds at December 31 without paying a deferred sales charge.
	4, but less than 5	2%	You can switch to units of other funds under the policy without paying a deferred sales charge.
	5, but less than 6	1%	
	After 6 years	0%	

No-load

There are no deferred sales charges.

2. Ongoing Fund Expense

The Management Expense Ratio (MER) includes the management fee and operating expenses of the fund. The MER includes the insurance cost for the guarantee. You do not pay these expenses directly. They affect you because they reduce the return you get on your investment. For details about how the guarantee works, see your Policy and Information Folder. For details on the MER, please see the Information Folder.

Surrender Charge Option

MER (annual rate as a % of the fund value)

Back-end load 2.95%

Trailing Commission

Co-operators Life Insurance Company pays your financial advisor a trailing commission for as long as you own segregated funds. It is for the services and advice your financial advisor provides you. The annual trailing commission of 0.40% is paid from the management fee and is based on the value of your fund assets.

3. Other Fees

You may pay other fees when you sell or transfer units of the fund.

Withdrawal service fee \$25 after the first withdrawal each

calendar year

Interfund transfer fee \$20 after the fourth interfund transfer

each calendar year

What if I change my mind?

You can change your mind within two business days of the earlier of the date you received confirmation or five business days after it is mailed. You have to tell us in writing (email, fax, or letter) that you want to cancel. The amount returned will be the lesser of the amount you invested or the value of the fund if it has gone down. The amount returned only applies to the specific transaction.

You can also change your mind about subsequent transactions you make under the policy within two business days from the date you received confirmation. In this case, the right to cancel only applies to the new transaction.

For more information

The summary may not contain all the information you need. Please read the Policy and Information Folder.

Co-operators Life Insurance Company 1900 Albert Street Regina, SK S4P 4K8

Phone: 1-800-454-8061

Co-operators Growth Portfolio

December 31, 2023 Co-operators Life Insurance Company



Quick Facts

Date fund created:	October 1, 2003
Total value on December 31, 2023:	\$185,024,000
Net Asset Value Per Unit:	\$270.39
Number of Units Outstanding:	984,844
Management Expense Ratio (MER):	3.07%
Portfolio Turnover Rate at December 31, 2023:	36.76%
Minimum Investment:	\$25

Co-operators Life Insurance Company

What does the Fund invest in?

This fund invests in Canadian government and corporate bonds and debentures and equities of medium to large sized companies anywhere in the world.

Top 10 Holdings

Portfolio Manager:

Co-operators Canadian Equity Fund	20.03%
Co-operators Mawer Canadian Equity Fund	15.04%
Co-operators Mawer International Equity Fund	14.96%
Co-operators Fidelity True North® Fund	10.02%
Co-operators Canadian Fixed Income Fund	10.00%
Co-operators BlackRock Canada Universe Bond Index Fund	10.00%
Co-operators Fidelity Global Fund	9.99%
Co-operators U.S. Equity Fund	4.98%
Co-operators BlackRock U.S. Equity Index Fund	4.98%

The top 10 investments make up 100.00% of the fund. Total number of investments: 9

Investment Segmentation

At December 31, 2023



How has the Fund performed?

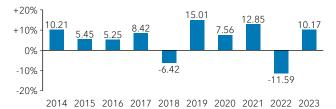
This section tells you how the fund has performed over the past 10 year(s). Returns are after the MER has been deducted. It is important to note that this does not tell you how the fund will perform in the future.

Average Return

A person who invested \$1,000 in the fund 10 year(s) ago now has \$1,687.14. This works out to an average of 5.37% per year.

Year-by-year Returns

This chart shows how the fund has performed in each of the past 10 year(s). In the last 10 year(s) the fund was up in value 8 year(s) and down in value 2 year(s) of the 10.



How risky is it?

The value of your investments can go down. Please see the Information Folder for further details.



Are there any guarantees?

Co-operators Growth Portfolio

Co-operators Life Insurance Company | December 31, 2023



Who is this Fund for?

For investors seeking a diversified portfolio with a strong weighting towards Canadian and foreign equities. Investors should be comfortable with some ups and downs of the market.

How much does it cost?

The following shows the fees and expenses you could pay to buy, own and sell units of the fund.

1. Surrender Charges

Surrender Charge Option	What you pay		How it works
Back-end load	If you sell all of your funds in:		The deferred sales charge is a set rate. It is deducted from the amount that you sell.
	Less than 2 years	5%	When you make a deposit, Co-operators pays your financial advisor a commission of 3%.
	2, but less than 3	4%	
	3, but less than 4	3%	of your segregated funds at December 31 without paying a deferred sales charge.
	4, but less than 5	2%	You can switch to units of other funds under the policy without paying a deferred sales charge.
	5, but less than 6	1%	
	After 6 years	0%	

No-load

There are no deferred sales charges.

2. Ongoing Fund Expense

The Management Expense Ratio (MER) includes the management fee and operating expenses of the fund. The MER includes the insurance cost for the guarantee. You do not pay these expenses directly. They affect you because they reduce the return you get on your investment. For details about how the guarantee works, see your Policy and Information Folder. For details on the MER, please see the Information Folder.

Surrender Charge Option

MER (annual rate as a % of the fund value)

Back-end load 3.07%

Trailing Commission

Co-operators Life Insurance Company pays your financial advisor a trailing commission for as long as you own segregated funds. It is for the services and advice your financial advisor provides you. The annual trailing commission of 0.40% is paid from the management fee and is based on the value of your fund assets.

3. Other Fees

You may pay other fees when you sell or transfer units of the fund.

Withdrawal service fee \$25 after the first withdrawal each

calendar year

Interfund transfer fee \$20 after the fourth interfund transfer

each calendar year

What if I change my mind?

You can change your mind within two business days of the earlier of the date you received confirmation or five business days after it is mailed. You have to tell us in writing (email, fax, or letter) that you want to cancel. The amount returned will be the lesser of the amount you invested or the value of the fund if it has gone down. The amount returned only applies to the specific transaction.

You can also change your mind about subsequent transactions you make under the policy within two business days from the date you received confirmation. In this case, the right to cancel only applies to the new transaction.

For more information

The summary may not contain all the information you need. Please read the Policy and Information Folder.

Co-operators Life Insurance Company 1900 Albert Street Regina, SK S4P 4K8

Phone: 1-800-454-8061

Co-operators Maximum Growth Portfolio

December 31, 2023 Co-operators Life Insurance Company



Quick Facts

Date fund created:	October 1, 2003
Total value on December 31, 2023:	\$73,283,000
Net Asset Value Per Unit:	\$322.33
Number of Units Outstanding:	334,869
Management Expense Ratio (MER):	3.12%
Portfolio Turnover Rate at December 31, 2023:	18.94%
Minimum Investment:	\$25

Co-operators Life Insurance Company

What does the Fund invest in?

This fund invests in equities of small, medium and large sized companies located anywhere in the world.

Top 10 Holdings

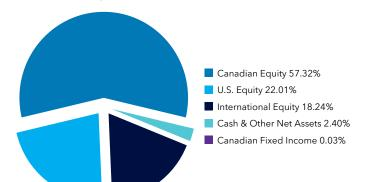
Portfolio Manager:

Co-operators Canadian Equity Fund	20.03%
Co-operators Mawer Canadian Equity Fund	15.03%
Co-operators Fidelity True North® Fund	15.03%
Co-operators Mawer International Equity Fund	14.96%
Co-operators BlackRock Canadian Equity Index Fund	10.01%
Co-operators Fidelity Global Fund	9.99%
Co-operators U.S. Equity Fund	7.48%
Co-operators BlackRock U.S. Equity Index Fund	7.47%

The top 10 investments make up 100.00% of the fund.

Total number of investments: 8

Investment Segmentation At December 31, 2023



How has the Fund performed?

This section tells you how the fund has performed over the past 10 year(s). Returns are after the MER has been deducted. It is important to note that this does not tell you how the fund will perform in the future.

Average Return

A person who invested \$1,000 in the fund 10 year(s) ago now has \$1,907.31. This works out to an average of 6.67% per year.

Year-by-year Returns

This chart shows how the fund has performed in each of the past 10 year(s). In the last 10 year(s) the fund was up in value 8 year(s) and down in value 2 year(s) of the 10.



How risky is it?

The value of your investments can go down. Please see the Information Folder for further details.



Are there any guarantees?

Co-operators Maximum Growth Portfolio

Co-operators Life Insurance Company | December 31, 2023



Who is this Fund for?

For investors seeking a diversified portfolio of Canadian and foreign equities. Investors should be comfortable with moderate ups and downs of the market.

How much does it cost?

The following shows the fees and expenses you could pay to buy, own and sell units of the fund.

1. Surrender Charges

Surrender Charge Option	What you pay		How it works
Back-end load	If you sell all of your funds in:		The deferred sales charge is a set rate. It is deducted from the amount that you sell.
	Less than 2 years	5%	When you make a deposit, Co-operators pays your financial advisor a commission of 3%.
	2, but less than 3	4%	If you have an RRSP or non-registered account you can withdraw 10% of the value of the units
	3, but less than 4	3%	of your segregated funds at December 31 without paying a deferred sales charge.
	4, but less than 5	2%	You can switch to units of other funds under the policy without paying a deferred sales charge.
	5, but less than 6	1%	
	After 6 years	0%	

There are no deferred sales charges.

2. Ongoing Fund Expense

The Management Expense Ratio (MER) includes the management fee and operating expenses of the fund. The MER includes the insurance cost for the guarantee. You do not pay these expenses directly. They affect you because they reduce the return you get on your investment. For details about how the guarantee works, see your Policy and Information Folder. For details on the MER, please see the Information Folder.

_			O
Surrend	ler (.	harde	()ntion

MER (annual rate as a % of the fund value)

Back-end load 3.12%

Trailing Commission

No-load

Co-operators Life Insurance Company pays your financial advisor a trailing commission for as long as you own segregated funds. It is for the services and advice your financial advisor provides you. The annual trailing commission of 0.40% is paid from the management fee and is based on the value of your fund assets.

3. Other Fees

You may pay other fees when you sell or transfer units of the fund.

Withdrawal service fee \$25 after the first withdrawal each

calendar year

Interfund transfer fee \$20 after the fourth interfund transfer

each calendar year

What if I change my mind?

You can change your mind within two business days of the earlier of the date you received confirmation or five business days after it is mailed. You have to tell us in writing (email, fax, or letter) that you want to cancel. The amount returned will be the lesser of the amount you invested or the value of the fund if it has gone down. The amount returned only applies to the specific transaction.

You can also change your mind about subsequent transactions you make under the policy within two business days from the date you received confirmation. In this case, the right to cancel only applies to the new transaction.

For more information

The summary may not contain all the information you need. Please read the Policy and Information Folder.

Co-operators Life Insurance Company 1900 Albert Street Regina, SK S4P 4K8

Phone: 1-800-454-8061

Co-operators NEI Select Income RS Portfolio

December 31, 2023 Co-operators Life Insurance Company



Quick Facts

Date fund created: November 1, 2012 Total value on December 31, 2023: \$3,841,000 Net Asset Value Per Unit: \$117.00 Number of Units Outstanding: 44,469 2.95% Management Expense Ratio (MER): Portfolio Turnover Rate at September 30, 2023: 20.08% Minimum Investment: \$25 Portfolio Manager: **NEI Investments**

What does the Fund invest in?

This fund invests in primarily government and corporate bonds along with equities of small, medium, and large sized Canadian & foreign companies that fit the fund's view of responsible investing.

Top 10 Holdings

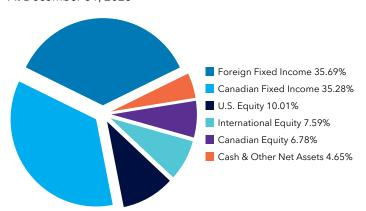
NEI Canadian Bond Fund	37.33%
NEI Global Total Return Bond Fund	22.47%
NEI Global Impact Bond Fund	12.83%
NEI U.S. Equity RS Fund	4.09%
NEI Global Dividend RS Fund	3.61%
NEI ESG Canadian Enhanced Index Fund	3.54%
NEI Canadian Equity RS Fund	3.49%
NEI Global High Yield Bond Fund	2.28%
NEI International Equity RS Fund	2.01%
NEI Global Equity RS Fund	1.73%

The top 10 investments make up 93.38% of the fund.

Total number of investments: 14

Investment Segmentation

At December 31, 2023



How has the Fund performed?

This section tells you how the fund has performed over the past 10 year(s). Returns are after the MER has been deducted. It is important to note that this does not tell you how the fund will perform in the future.

Average Return

A person who invested \$1,000 in the fund 10 year(s) ago now has \$1,160.56. This works out to an average of 1.50% per year.

Year-by-year Returns

This chart shows how the fund has performed in each of the past 10 year(s). In the last 10 year(s) the fund was up in value 7 year(s) and down in value 3 year(s) of the 10.



How risky is it?

The value of your investments can go down. Please see the Information Folder for further details.



Are there any guarantees?

Co-operators NEI Select Income RS Portfolio

Co-operators Life Insurance Company | December 31, 2023



Who is this Fund for?

For investors seeking a diversified portfolio of responsible investments with a strong weighting towards income-producing fixed income securities. Investors should be comfortable with some ups and downs of the market.

How much does it cost?

The following shows the fees and expenses you could pay to buy, own and sell units of the fund.

1. Surrender Charges

Surrender Charge Option	What you pay		How it works
Back-end load	If you sell all of your funds in:		The deferred sales charge is a set rate. It is deducted from the amount that you sell.
	Less than 2 years	5%	When you make a deposit, Co-operators pays your financial advisor a commission of 3%.
	2, but less than 3	4%	
	3, but less than 4	of your segregated funds at December 31 without paying a de	of your segregated funds at December 31 without paying a deferred sales charge.
	4, but less than 5	2%	You can switch to units of other funds under the policy without paying a deferred sales charge.
	5, but less than 6	1%	
	After 6 years	0%	

No-load

There are no deferred sales charges.

2. Ongoing Fund Expense

The Management Expense Ratio (MER) includes the management fee and operating expenses of the fund. The MER includes the insurance cost for the guarantee. You do not pay these expenses directly. They affect you because they reduce the return you get on your investment. For details about how the guarantee works, see your Policy and Information Folder. For details on the MER, please see the Information Folder.

Surrender Charge Option

MER (annual rate as a % of the fund value)

Back-end load 2.95%

Trailing Commission

Co-operators Life Insurance Company pays your financial advisor a trailing commission for as long as you own segregated funds. It is for the services and advice your financial advisor provides you. The annual trailing commission of 0.40% is paid from the management fee and is based on the value of your fund assets.

3. Other Fees

You may pay other fees when you sell or transfer units of the fund.

Withdrawal service fee \$25 after the first withdrawal each

calendar year

Interfund transfer fee \$20 after the fourth interfund transfer

each calendar year

What if I change my mind?

You can change your mind within two business days of the earlier of the date you received confirmation or five business days after it is mailed. You have to tell us in writing (email, fax, or letter) that you want to cancel. The amount returned will be the lesser of the amount you invested or the value of the fund if it has gone down. The amount returned only applies to the specific transaction.

You can also change your mind about subsequent transactions you make under the policy within two business days from the date you received confirmation. In this case, the right to cancel only applies to the new transaction.

For more information

The summary may not contain all the information you need. Please read the Policy and Information Folder.

Co-operators Life Insurance Company 1900 Albert Street Regina, SK S4P 4K8

Phone: 1-800-454-8061

Co-operators NEI Select Income & Growth RS Portfolio

Investing in your future. Together.

co-operators

Co-operators Life Insurance Company | December 31, 2023

Quick Facts

Date fund created: November 1, 2012

Total value on December 31, 2023: \$4,472,000

Net Asset Value Per Unit: \$130.05

Number of Units Outstanding: 96,464

Management Expense Ratio (MER): 3.01%

Portfolio Turnover Rate at September 30, 2023: 15.61%

Minimum Investment: \$25

What does the Fund invest in?

This fund invests in primarily government and corporate bonds along with equities of small, medium, and large sized Canadian & foreign companies that fit the fund's view of responsible investing.

Top 10 Holdings

Portfolio Manager:

9.93%
3.04%
3.98%
5.06%
5.01%
1.26%
1.06%
3.53%
3.40%
3.08%

The top 10 investments make up 86.35% of the fund.

Total number of investments: 15

Investment Segmentation

At December 31, 2023



How has the Fund performed?

This section tells you how the fund has performed over the past 10 year(s). Returns are after the MER has been deducted. It is important to note that this does not tell you how the fund will perform in the future.

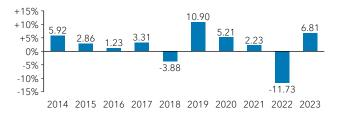
Average Return

NEI Investments

A person who invested \$1,000 in the fund 10 year(s) ago now has \$1,231.65. This works out to an average of 2.11% per year.

Year-by-year Returns

This chart shows how the fund has performed in each of the past 10 year(s). In the last 10 year(s) the fund was up in value 8 year(s) and down in value 2 year(s) of the 10.



How risky is it?

The value of your investments can go down. Please see the Information Folder for further details.



Are there any guarantees?

Co-operators NEI Select Income & Growth RS Portfolio

CO-operators
Investing in your future. Together.

Co-operators Life Insurance Company | December 31, 2023

Who is this Fund for?

For investors seeking a diversified portfolio of responsible investments with a slight weighting towards income-producing fixed income securities. Investors should be comfortable with some ups and downs of the market.

How much does it cost?

The following shows the fees and expenses you could pay to buy, own and sell units of the fund.

1. Surrender Charges

Surrender Charge Option	What you pay		How it works
Back-end load	If you sell all of your funds in:		The deferred sales charge is a set rate. It is deducted from the amount that you sell.
	Less than 2 years	5%	When you make a deposit, Co-operators pays your financial advisor a commission of 3%.
	3, but less than 4	3%	of your segregated funds at December 31 without paying a deferred sales charge.
	4, but less than 5	2%	You can switch to units of other funds under the policy without paying a deferred sales charge.
	5, but less than 6	1%	
	After 6 years	0%	

No-load

There are no deferred sales charges.

2. Ongoing Fund Expense

The Management Expense Ratio (MER) includes the management fee and operating expenses of the fund. The MER includes the insurance cost for the guarantee. You do not pay these expenses directly. They affect you because they reduce the return you get on your investment. For details about how the guarantee works, see your Policy and Information Folder. For details on the MER, please see the Information Folder.

Surrender Charge Option

MER (annual rate as a % of the fund value)

Back-end load 3.01%

Trailing Commission

Co-operators Life Insurance Company pays your financial advisor a trailing commission for as long as you own segregated funds. It is for the services and advice your financial advisor provides you. The annual trailing commission of 0.40% is paid from the management fee and is based on the value of your fund assets.

3. Other Fees

You may pay other fees when you sell or transfer units of the fund.

Withdrawal service fee \$25 after the first withdrawal each

calendar year

Interfund transfer fee \$20 after the fourth interfund transfer

each calendar year

What if I change my mind?

You can change your mind within two business days of the earlier of the date you received confirmation or five business days after it is mailed. You have to tell us in writing (email, fax, or letter) that you want to cancel. The amount returned will be the lesser of the amount you invested or the value of the fund if it has gone down. The amount returned only applies to the specific transaction.

You can also change your mind about subsequent transactions you make under the policy within two business days from the date you received confirmation. In this case, the right to cancel only applies to the new transaction.

For more information

The summary may not contain all the information you need. Please read the Policy and Information Folder.

Co-operators Life Insurance Company 1900 Albert Street Regina, SK S4P 4K8

Phone: 1-800-454-8061

Co-operators NEI Select Balanced RS Portfolio

Co-operators Life Insurance Company | December 31, 2023



Quick Facts

Date fund created:	ovember 1, 2012
Total value on December 31, 2023:	\$21,803,000
Net Asset Value Per Unit:	\$152.97
Number of Units Outstanding:	883,934
Management Expense Ratio (MER):	3.12%
Portfolio Turnover Rate at September 30, 2023:	13.39%
Minimum Investment:	\$25
Portfolio Manager:	NEI Investments

What does the Fund invest in?

This fund invests in primarily government and corporate bonds along with equities of small, medium, and large sized Canadian & foreign companies that fit the fund's view of responsible investing.

Top 10 Holdings

<u> </u>	
NEI Canadian Bond Fund	18.01%
NEI Global Total Return Bond Fund	13.95%
NEI U.S. Equity RS Fund	10.68%
NEI Global Equity RS Fund	6.78%
NEI Canadian Equity RS Fund	6.04%
NEI International Equity RS Fund	5.52%
NEI Canadian Small Cap Equity RS Fund	4.62%
NEI ESG Canadian Enhanced Index Fund	4.57%
NEI Emerging Markets Fund	4.47%
NEI Global Growth Fund	4.15%

The top 10 investments make up 78.79% of the fund.

Total number of investments: 16

Investment Segmentation

At December 31, 2023



How has the Fund performed?

This section tells you how the fund has performed over the past 10 year(s). Returns are after the MER has been deducted. It is important to note that this does not tell you how the fund will perform in the future.

Average Return

A person who invested \$1,000 in the fund 10 year(s) ago now has \$1,357.26. This works out to an average of 3.10% per year.

Year-by-year Returns

This chart shows how the fund has performed in each of the past 10 year(s). In the last 10 year(s) the fund was up in value 8 year(s) and down in value 2 year(s) of the 10.



How risky is it?

The value of your investments can go down. Please see the Information Folder for further details.



Are there any guarantees?

Co-operators NEI Select Balanced RS Portfolio

Co-operators Life Insurance Company | December 31, 2023



Who is this Fund for?

For investors seeking a diversified portfolio of responsible investments with a slight weighting towards Canadian and foreign equities. Investors should be comfortable with some ups and downs of the market.

How much does it cost?

The following shows the fees and expenses you could pay to buy, own and sell units of the fund.

1. Surrender Charges

Surrender Charge Option	What you pay		How it works
Back-end load	If you sell all of your funds in:		The deferred sales charge is a set rate. It is deducted from the amount that you sell.
	Less than 2 years	5%	When you make a deposit, Co-operators pays your financial advisor a commission of 3%.
2, but less than 3 4% If you have an		4%	If you have an RRSP or non-registered account you can withdraw 10% of the value of the units
	3, but less than 4	3%	of your segregated funds at December 31 without paying a deferred sales charge.
	4, but less than 5	2%	You can switch to units of other funds under the policy without paying a deferred sales charge.
	5, but less than 6	1%	
	After 6 years	0%	

No-load There are no deferred sales charges.

2. Ongoing Fund Expense

The Management Expense Ratio (MER) includes the management fee and operating expenses of the fund. The MER includes the insurance cost for the guarantee. You do not pay these expenses directly. They affect you because they reduce the return you get on your investment. For details about how the guarantee works, see your Policy and Information Folder. For details on the MER, please see the Information Folder.

_	_	s I	O
Surrend	ler (.harge	Ontion

MER (annual rate as a % of the fund value)

Back-end load 3.12%

Trailing Commission

Co-operators Life Insurance Company pays your financial advisor a trailing commission for as long as you own segregated funds. It is for the services and advice your financial advisor provides you. The annual trailing commission of 0.40% is paid from the management fee and is based on the value of your fund assets.

3. Other Fees

You may pay other fees when you sell or transfer units of the fund.

Withdrawal service fee \$25 after the first withdrawal each

calendar year

Interfund transfer fee \$20 after the fourth interfund transfer

each calendar year

What if I change my mind?

You can change your mind within two business days of the earlier of the date you received confirmation or five business days after it is mailed. You have to tell us in writing (email, fax, or letter) that you want to cancel. The amount returned will be the lesser of the amount you invested or the value of the fund if it has gone down. The amount returned only applies to the specific transaction.

You can also change your mind about subsequent transactions you make under the policy within two business days from the date you received confirmation. In this case, the right to cancel only applies to the new transaction.

For more information

The summary may not contain all the information you need. Please read the Policy and Information Folder.

Co-operators Life Insurance Company 1900 Albert Street Regina, SK S4P 4K8

Phone: 1-800-454-8061

Co-operators NEI Select Growth RS Portfolio

December 31, 2023 Co-operators Life Insurance Company



Quick Facts

Date fund created: November 1, 2012 Total value on December 31, 2023: \$7,602,000 Net Asset Value Per Unit: \$177.60 Number of Units Outstanding: 69,124 Management Expense Ratio (MER): 3.34% Portfolio Turnover Rate at September 30, 2023: 14.13% Minimum Investment: \$25

What does the Fund invest in?

This fund invests in primarily government and corporate bonds along with equities of small, medium, and large sized Canadian & foreign companies that fit the fund's view of responsible investing.

Top 10 Holdings

Portfolio Manager:

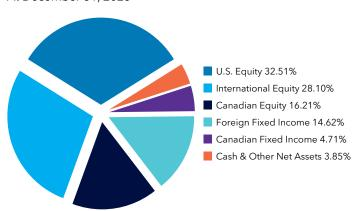
NEI U.S. Equity RS Fund	21.13%
NEI International Equity RS Fund	10.74%
NEI Global Equity RS Fund	10.70%
NEI Emerging Markets Fund	6.58%
NEI Canadian Equity RS Fund	6.56%
NEI Global Total Return Bond Fund	6.49%
NEI Global Value Fund	6.46%
NEI Global Growth Fund	6.26%
NEI Canadian Small Cap Equity RS Fund	5.06%
NEI ESG Canadian Enhanced Index Fund	5.02%

The top 10 investments make up 85.00% of the fund.

Total number of investments: 15

Investment Segmentation

At December 31, 2023



How has the Fund performed?

This section tells you how the fund has performed over the past 10 year(s). Returns are after the MER has been deducted. It is important to note that this does not tell you how the fund will perform in the future.

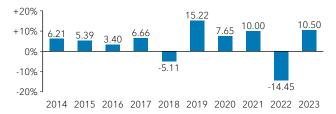
Average Return

NEI Investments

A person who invested \$1,000 in the fund 10 year(s) ago now has \$1,510.71. This works out to an average of 4.21% per year.

Year-by-year Returns

This chart shows how the fund has performed in each of the past 10 year(s). In the last 10 year(s) the fund was up in value 8 year(s) and down in value 2 year(s) of the 10.



How risky is it?

The value of your investments can go down. Please see the Information Folder for further details.



Are there any guarantees?

Co-operators NEI Select Growth RS Portfolio

Co-operators Life Insurance Company | December 31, 2023



Who is this Fund for?

For investors seeking a diversified portfolio of responsible investments with a strong weighting towards Canadian and foreign equities. Investors should be comfortable with moderate ups and downs of the market.

How much does it cost?

The following shows the fees and expenses you could pay to buy, own and sell units of the fund.

1. Surrender Charges

Surrender Charge Option	What you pay		How it works
Back-end load	If you sell all of your funds in:		The deferred sales charge is a set rate. It is deducted from the amount that you sell.
	Less than 2 years	5%	When you make a deposit, Co-operators pays your financial advisor a commission of 3%.
	2, but less than 3	4%	If you have an RRSP or non-registered account you can withdraw 10% of the value of the units
	3, but less than 4	3%	of your segregated funds at December 31 without paying a deferred sales charge.
	4, but less than 5	2%	You can switch to units of other funds under the policy without paying a deferred sales charge.
	5, but less than 6	1%	
	After 6 years	0%	

No-load There are no deferred sales charges.

2. Ongoing Fund Expense

The Management Expense Ratio (MER) includes the management fee and operating expenses of the fund. The MER includes the insurance cost for the guarantee. You do not pay these expenses directly. They affect you because they reduce the return you get on your investment. For details about how the guarantee works, see your Policy and Information Folder. For details on the MER, please see the Information Folder.

_	_	s I	O
Surrend	ler (.harge	Ontion

MER (annual rate as a % of the fund value)

Back-end load 3.34%

Trailing Commission

Co-operators Life Insurance Company pays your financial advisor a trailing commission for as long as you own segregated funds. It is for the services and advice your financial advisor provides you. The annual trailing commission of 0.40% is paid from the management fee and is based on the value of your fund assets.

3. Other Fees

You may pay other fees when you sell or transfer units of the fund.

Withdrawal service fee \$25 after the first withdrawal each

calendar year

Interfund transfer fee \$20 after the fourth interfund transfer

each calendar year

What if I change my mind?

You can change your mind within two business days of the earlier of the date you received confirmation or five business days after it is mailed. You have to tell us in writing (email, fax, or letter) that you want to cancel. The amount returned will be the lesser of the amount you invested or the value of the fund if it has gone down. The amount returned only applies to the specific transaction.

You can also change your mind about subsequent transactions you make under the policy within two business days from the date you received confirmation. In this case, the right to cancel only applies to the new transaction.

For more information

The summary may not contain all the information you need. Please read the Policy and Information Folder.

Co-operators Life Insurance Company 1900 Albert Street Regina, SK S4P 4K8

Phone: 1-800-454-8061

Co-operators Canadian Fixed Income Fund

Co-operators Life Insurance Company December 31, 2023



Quick Facts

Date fund created: February 9, 1999 Total value on December 31, 2023: \$226,891,000 Net Asset Value Per Unit: \$170.25 2,220,991 Number of Units Outstanding: Management Expense Ratio (MER): 2.51% Portfolio Turnover Rate at December 31, 2023: 180.14% Minimum Investment: \$25 Portfolio Manager: Addenda Capital Inc.

What does the Fund invest in?

This fund invests in Canadian government and corporate bonds and debentures that fit the fund's view of sustainable investing.

Top 10 Holdings

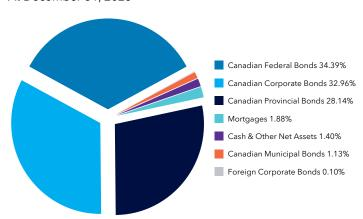
Government of Canada, 3.50%, 01 Mar 2028	6.08%
Government of Canada, 1.50%, 01 Jun 2031	4.89%
Government of Canada, 2.00%, 01 Jun 2032	4.63%
Province of Ontario, 3.65%, 02 Jun 2033	3.47%
Government of Canada, 2.25%, 01 Dec 2029	3.41%
Government of Canada, 2.75%, 01 Jun 2033	3.19%
Government of Canada, 1.25%, 01 Jun 2030	3.16%
Province of Quebec, 2.85%, 01 Dec 2053	2.91%
Province of Ontario, 2.90%, 02 Dec 2046	2.57%
Government of Canada, 1.50%, 01 Apr 2025	2.52%

The top 10 investments make up 36.83% of the fund.

Total number of investments: 287

Investment Segmentation

At December 31, 2023



How has the Fund performed?

This section tells you how the fund has performed over the past 10 year(s). Returns are after the MER has been deducted. It is important to note that this does not tell you how the fund will perform in the future.

Average Return

A person who invested \$1,000 in the fund 10 year(s) ago now has \$1,016.99. This works out to an average of 0.17% per year.

Year-by-year Returns

This chart shows how the fund has performed in each of the past 10 year(s). In the last 10 year(s) the fund was up in value 6 year(s) and down in value 4 year(s) of the 10.



2014 2015 2016 2017 2018 2019 2020 2021 2022 2023

How risky is it?

The value of your investments can go down. Please see the Information Folder for further details.



Are there any guarantees?

Co-operators Canadian Fixed Income Fund

Co-operators Life Insurance Company | December 31, 2023



Who is this Fund for?

For investors seeking a fixed income investment with the potential for interest income and a medium to long-term investment horizon. Investors should be comfortable with small ups and downs of the market.

How much does it cost?

The following shows the fees and expenses you could pay to buy, own and sell units of the fund.

1. Surrender Charges

Surrender Charge Option	What you pay		How it works
Back-end load	If you sell all of your funds in:		The deferred sales charge is a set rate. It is deducted from the amount that you sell.
	Less than 2 years	5%	When you make a deposit, Co-operators pays your financial advisor a commission of 3%.
	2, but less than 3	4%	If you have an RRSP or non-registered account you can withdraw 10% of the value of the units
	3, but less than 4	3%	of your segregated funds at December 31 without paying a deferred sales charge.
	4, but less than 5	2%	You can switch to units of other funds under the policy without paying a deferred sales charge.
	5, but less than 6	1%	
	After 6 years	0%	

No-load

There are no deferred sales charges.

2. Ongoing Fund Expense

The Management Expense Ratio (MER) includes the management fee and operating expenses of the fund. The MER includes the insurance cost for the guarantee. You do not pay these expenses directly. They affect you because they reduce the return you get on your investment. For details about how the guarantee works, see your Policy and Information Folder. For details on the MER, please see the Information Folder.

Surrender Charge Option

MER (annual rate as a % of the fund value)

Back-end load 2.51%

Trailing Commission

Co-operators Life Insurance Company pays your financial advisor a trailing commission for as long as you own segregated funds. It is for the services and advice your financial advisor provides you. The annual trailing commission of 0.40% is paid from the management fee and is based on the value of your fund assets.

3. Other Fees

You may pay other fees when you sell or transfer units of the fund.

Withdrawal service fee \$25 after the first withdrawal each

calendar year

Interfund transfer fee \$20 after the fourth interfund transfer

each calendar year

What if I change my mind?

You can change your mind within two business days of the earlier of the date you received confirmation or five business days after it is mailed. You have to tell us in writing (email, fax, or letter) that you want to cancel. The amount returned will be the lesser of the amount you invested or the value of the fund if it has gone down. The amount returned only applies to the specific transaction.

You can also change your mind about subsequent transactions you make under the policy within two business days from the date you received confirmation. In this case, the right to cancel only applies to the new transaction.

For more information

The summary may not contain all the information you need. Please read the Policy and Information Folder.

Co-operators Life Insurance Company 1900 Albert Street Regina, SK S4P 4K8

Phone: 1-800-454-8061

Co-operators Money Market Fund

Co-operators Life Insurance Company December 31, 2023



Quick Facts

Date fund created: February 9, 1999 Total value on December 31, 2023: \$27,448,000 Net Asset Value Per Unit: \$123.48 Number of Units Outstanding: 365,633 Management Expense Ratio (MER): 1.50% Portfolio Turnover Rate at December 31, 2023: 1,051.39% Minimum Investment: \$25 Portfolio Manager: Addenda Capital Inc.

What does the Fund invest in?

This fund invests in short-term Canadian investments in the Government of Canada, the provinces, or high grade Canadian companies that fit the fund's view of sustainable investing.

Top 10 Holdings


Government of Canada T-Bills, 06 Jun 2024	11.52%
Government of Canada T-Bills, 28 Mar 2024	7.97%
Canadian Western Bank, 5.89%, 22 Jan 2024	7.74%
North West Redwater Partnership, 3.20%, 22 Jul 2024	5.46%
Stable Trust Discount Note, 16 May 2024	5.25%
Sure Trust Discount Note, 21 Aug 2024	4.88%
King St Trust Discount Note, 23 Apr 2024	4.66%
Sound Trust Discount Note, 19 Jul 2024	4.36%
Bay Street Trust Discount Note, 03 May 2024	4.21%
Canadian Master Trust Discount Note, 30 Apr 2024	3.60%

The top 10 investments make up 59.65% of the fund.

Total number of investments: 27

Investment Segmentation

At December 31, 2023



How has the Fund performed?

This section tells you how the fund has performed over the past 10 year(s). Returns are after the MER has been deducted. It is important to note that this does not tell you how the fund will perform in the future.

Average Return

A person who invested \$1,000 in the fund 10 year(s) ago now has \$1,042.89. This works out to an average of 0.42% per year.

Year-by-year Returns

This chart shows how the fund has performed in each of the past 10 year(s). In the last 10 year(s) the fund was up in value 8 year(s) and down in value 2 year(s) of the 10.



How risky is it?

The value of your investments can go down. Please see the Information Folder for further details.



Are there any guarantees?

Co-operators Money Market Fund

Co-operators Life Insurance Company | December 31, 2023



Who is this Fund for?

For investors seeking interest income and a high level of liquidity with a short to medium-term investment horizon. Investors should be comfortable with small ups and downs of the market.

How much does it cost?

The following shows the fees and expenses you could pay to buy, own and sell units of the fund.

1. Surrender Charges

Surrender Charge Option	What you pay		How it works
Back-end load	If you sell all of your funds in:		The deferred sales charge is a set rate. It is deducted from the amount that you sell.
	Less than 2 years	5%	When you make a deposit, Co-operators pays your financial advisor a commission of 3%.
	2, but less than 3	4%	If you have an RRSP or non-registered account you can withdraw 10% of the value of the units
	3, but less than 4 3% of you	your segregated funds at December 31 without paying a deferred sales charge.	
	4, but less than 5	2%	You can switch to units of other funds under the policy without paying a deferred sales charge.
	5, but less than 6	1%	
	After 6 years	0%	

No-load

There are no deferred sales charges.

2. Ongoing Fund Expense

The Management Expense Ratio (MER) includes the management fee and operating expenses of the fund. The MER includes the insurance cost for the guarantee. You do not pay these expenses directly. They affect you because they reduce the return you get on your investment. For details about how the guarantee works, see your Policy and Information Folder. For details on the MER, please see the Information Folder.

Surrender Charge Option

MER (annual rate as a % of the fund value)

Back-end load 1.50%

Trailing Commission

Co-operators Life Insurance Company pays your financial advisor a trailing commission for as long as you own segregated funds. It is for the services and advice your financial advisor provides you. The annual trailing commission of 0.10% is paid from the management fee and is based on the value of your fund assets.

3. Other Fees

You may pay other fees when you sell or transfer units of the fund.

Withdrawal service fee \$25 after the first withdrawal each

calendar year

Interfund transfer fee \$20 after the fourth interfund transfer

each calendar year

What if I change my mind?

You can change your mind within two business days of the earlier of the date you received confirmation or five business days after it is mailed. You have to tell us in writing (email, fax, or letter) that you want to cancel. The amount returned will be the lesser of the amount you invested or the value of the fund if it has gone down. The amount returned only applies to the specific transaction.

You can also change your mind about subsequent transactions you make under the policy within two business days from the date you received confirmation. In this case, the right to cancel only applies to the new transaction.

For more information

The summary may not contain all the information you need. Please read the Policy and Information Folder.

Co-operators Life Insurance Company 1900 Albert Street Regina, SK S4P 4K8

Phone: 1-800-454-8061

Co-operators Balanced Fund

December 31, 2023 Co-operators Life Insurance Company



Quick Facts

Date fund created:	February 9, 1999
Total value on December 31, 2023:	\$168,955,000
Net Asset Value Per Unit:	\$284.96
Number of Units Outstanding:	544,540
Management Expense Ratio (MER):	2.52%
Portfolio Turnover Rate at December 31, 20	23: 45.77%
Minimum Investment:	\$25
Portfolio Manager:	Addenda Capital Inc.

What does the Fund invest in?

This fund invests in Canadian government and corporate bonds and debentures and equities of medium to large sized Canadian and U.S. companies that fit the fund's view of sustainable investing.

Top 10 Holdings

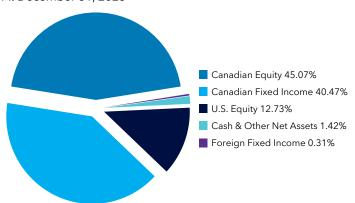
Addenda U.S. Equity Pooled Fund	12.95%
Government of Canada, 2.25%, 01 Dec 2029	3.51%
Toronto-Dominion Bank	2.77%
Government of Canada, 3.50%, 01 Mar 2028	2.71%
Government of Canada, 2.75%, 01 Sep 2027	2.33%
Canadian Natural Resources Ltd.	2.33%
Bank of Montreal	2.10%
Royal Bank of Canada	1.98%
Brookfield Corporation	1.98%
Constellation Software Inc.	1.95%

The top 10 investments make up 34.61% of the fund.

Total number of investments: 189

Investment Segmentation

At December 31, 2023



How has the Fund performed?

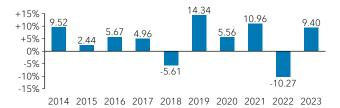
This section tells you how the fund has performed over the past 10 year(s). Returns are after the MER has been deducted. It is important to note that this does not tell you how the fund will perform in the future.

Average Return

A person who invested \$1,000 in the fund 10 year(s) ago now has \$1,544.13. This works out to an average of 4.44% per year.

Year-by-year Returns

This chart shows how the fund has performed in each of the past 10 year(s). In the last 10 year(s) the fund was up in value 8 year(s) and down in value 2 year(s) of the 10.



How risky is it?

The value of your investments can go down. Please see the Information Folder for further details.



Are there any guarantees?

Co-operators Balanced Fund

Co-operators Life Insurance Company | December 31, 2023



Who is this Fund for?

For investors seeking both growth and income through a combination of equities and fixed income securities and who have a medium to long-term investment horizon. Investors should be comfortable with some ups and downs of the market.

How much does it cost?

The following shows the fees and expenses you could pay to buy, own and sell units of the fund.

1. Surrender Charges

Surrender Charge Option	What you pay		How it works
Back-end load	If you sell all of your funds in:		The deferred sales charge is a set rate. It is deducted from the amount that you sell.
	Less than 2 years	5%	When you make a deposit, Co-operators pays your financial advisor a commission of 3%.
	2, but less than 3	4%	
	3, but less than 4	3%	of your segregated funds at December 31 without paying a deferred sales charge.
	4, but less than 5	2%	You can switch to units of other funds under the policy without paying a deferred sales charge.
	5, but less than 6	1%	
	After 6 years	0%	

There are no deferred sales charges.

2. Ongoing Fund Expense

The Management Expense Ratio (MER) includes the management fee and operating expenses of the fund. The MER includes the insurance cost for the guarantee. You do not pay these expenses directly. They affect you because they reduce the return you get on your investment. For details about how the guarantee works, see your Policy and Information Folder. For details on the MER, please see the Information Folder.

Surrender Charge Option

MER (annual rate as a % of the fund value)

Back-end load 2.52%

Trailing Commission

No-load

Co-operators Life Insurance Company pays your financial advisor a trailing commission for as long as you own segregated funds. It is for the services and advice your financial advisor provides you. The annual trailing commission of 0.40% is paid from the management fee and is based on the value of your fund assets.

3. Other Fees

You may pay other fees when you sell or transfer units of the fund.

Withdrawal service fee \$25 after the first withdrawal each

calendar year

Interfund transfer fee \$20 after the fourth interfund transfer

each calendar year

What if I change my mind?

You can change your mind within two business days of the earlier of the date you received confirmation or five business days after it is mailed. You have to tell us in writing (email, fax, or letter) that you want to cancel. The amount returned will be the lesser of the amount you invested or the value of the fund if it has gone down. The amount returned only applies to the specific transaction.

You can also change your mind about subsequent transactions you make under the policy within two business days from the date you received confirmation. In this case, the right to cancel only applies to the new transaction.

For more information

The summary may not contain all the information you need. Please read the Policy and Information Folder.

Co-operators Life Insurance Company 1900 Albert Street Regina, SK S4P 4K8

Phone: 1-800-454-8061

Co-operators Mawer Balanced Fund

Co-operators Life Insurance Company December 31, 2023



Quick Facts

Date fund created: November 1, 2012 Total value on December 31, 2023: \$289,338,000 Net Asset Value Per Unit: \$189.08 Number of Units Outstanding: 4,289,947 2.79% Management Expense Ratio (MER): Portfolio Turnover Rate at December 31, 2023: 0.16% Minimum Investment: \$25 Portfolio Manager: Mawer Investment Management Ltd.

What does the Fund invest in?

This fund invests in Canadian government and corporate bonds and debentures and equities of small, medium, and large sized companies throughout the world.

Top 10 Holdings

Mawer Canadian Bond Fund					
Mawer International Equity Fund					
Mawer U.S. Equity Fund	16.93%				
Mawer Canadian Equity Fund	15.29%				
Mawer Global Small Cap Fund	7.25%				
Mawer New Canada Fund	3.73%				
Government of Canada T-Bills, 14 Mar 2024	2.14%				
Government of Canada T-Bills, 15 Feb 2024	1.76%				
Mawer Emerging Markets Equity Fund	1.40%				
Mawer Canadian Money Market Fund	0.05%				

The top 10 investments make up 100.00% of the fund.

Total number of investments: 10

Investment Segmentation

At December 31, 2023



How has the Fund performed?

This section tells you how the fund has performed over the past 10 year(s). Returns are after the MER has been deducted. It is important to note that this does not tell you how the fund will perform in the future.

Average Return

A person who invested \$1,000 in the fund 10 year(s) ago now has \$1,558.25. This works out to an average of 4.54% per year.

Year-by-year Returns

This chart shows how the fund has performed in each of the past 10 year(s). In the last 10 year(s) the fund was up in value 8 year(s) and down in value 2 year(s) of the 10.



2014 2015 2016 2017 2018 2019 2020 2021 2022 2023

How risky is it?

The value of your investments can go down. Please see the Information Folder for further details.



Are there any guarantees?

Co-operators Mawer Balanced Fund

Co-operators Life Insurance Company | December 31, 2023



Who is this Fund for?

For investors seeking both growth and income through a combination of equities and fixed income securities and who have a medium to long-term investment horizon. Investors should be comfortable with some ups and downs of the market.

How much does it cost?

The following shows the fees and expenses you could pay to buy, own and sell units of the fund.

1. Surrender Charges

Surrender Charge Option	What you pay		How it works
Back-end load	If you sell all of your funds in:		The deferred sales charge is a set rate. It is deducted from the amount that you sell.
	Less than 2 years	5%	When you make a deposit, Co-operators pays your financial advisor a commission of 3%.
	2, but less than 3	4%	If you have an RRSP or non-registered account you can withdraw 10% of the value of the units
	3, but less than 4 3% of	of your segregated funds at December 31 without paying a deferred sales charge.	
	4, but less than 5	2%	You can switch to units of other funds under the policy without paying a deferred sales charge.
	5, but less than 6	1%	
	After 6 years	0%	

No-load

There are no deferred sales charges.

2. Ongoing Fund Expense

The Management Expense Ratio (MER) includes the management fee and operating expenses of the fund. The MER includes the insurance cost for the guarantee. You do not pay these expenses directly. They affect you because they reduce the return you get on your investment. For details about how the guarantee works, see your Policy and Information Folder. For details on the MER, please see the Information Folder.

Surrender Charge Option

MER (annual rate as a % of the fund value)

Back-end load 2.79%

Trailing Commission

Co-operators Life Insurance Company pays your financial advisor a trailing commission for as long as you own segregated funds. It is for the services and advice your financial advisor provides you. The annual trailing commission of 0.40% is paid from the management fee and is based on the value of your fund assets.

3. Other Fees

You may pay other fees when you sell or transfer units of the fund.

Withdrawal service fee \$25 after the first withdrawal each

calendar year

Interfund transfer fee \$20 after the fourth interfund transfer

each calendar year

What if I change my mind?

You can change your mind within two business days of the earlier of the date you received confirmation or five business days after it is mailed. You have to tell us in writing (email, fax, or letter) that you want to cancel. The amount returned will be the lesser of the amount you invested or the value of the fund if it has gone down. The amount returned only applies to the specific transaction.

You can also change your mind about subsequent transactions you make under the policy within two business days from the date you received confirmation. In this case, the right to cancel only applies to the new transaction.

For more information

The summary may not contain all the information you need. Please read the Policy and Information Folder.

Co-operators Life Insurance Company 1900 Albert Street Regina, SK S4P 4K8

Phone: 1-800-454-8061

Co-operators Mawer Global Balanced Fund

Co-operators Life Insurance Company | December 31, 2023



Quick Facts

Date fund created: December 20, 2021
Total value on December 31, 2023: \$3,504,000
Net Asset Value Per Unit: \$98.25
Number of Units Outstanding: 35,463
Management Expense Ratio (MER): 2.79%
Portfolio Turnover Rate at December 31, 2023: 8.68%
Minimum Investment: \$25

Mawer Investment Management Ltd.

What does the Fund invest in?

This fund invests in government and corporate bonds and debentures along with equities of small, medium, and large sized companies throughout the world.

Top 10 Holdings

Portfolio Manager:

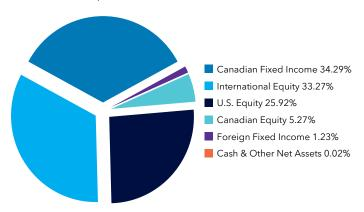
Mawer Canadian Bond Fund	35.51%
Marsh & McLennan Companies Inc.	3.02%
Alimentation Couche-Tard Inc.	2.89%
Publicis Groupe S.A.	2.71%
Microsoft Corporation	2.64%
Wolters Kluwer N.V.	2.62%
UnitedHealth Group Inc.	2.49%
CGI Group Inc.	2.38%
AON plc	2.00%
KDDI Corporation	1.95%

The top 10 investments make up 58.21% of the fund.

Total number of investments: 54

Investment Segmentation

At December 31, 2023



How has the Fund performed?

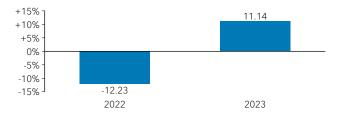
This section tells you how the fund has performed over the past 2 year(s). Returns are after the MER has been deducted. It is important to note that this does not tell you how the fund will perform in the future.

Average Return

A person who invested \$1,000 in the fund 2 year(s) ago now has \$975.44. This works out to an average of -1.24% per year.

Year-by-year Returns

This chart shows how the fund has performed in each of the past 2 year(s). In the last 2 year(s) the fund was up in value 1 year(s) and down in value 1 year(s) of the 2.



How risky is it?

The value of your investments can go down. Please see the Information Folder for further details.



Are there any guarantees?

Co-operators Mawer Global Balanced Fund

Investing in your future. Together.

co-operators

Co-operators Life Insurance Company | December 31, 2023

Who is this Fund for?

For investors seeking both growth and income through a combination of equities and fixed income securities and who have a medium to long-term investment horizon. Investors should be comfortable with some ups and downs of the market.

How much does it cost?

The following shows the fees and expenses you could pay to buy, own and sell units of the fund.

1. Surrender Charges

Surrender Charge Option	What you pay		How it works
Back-end load	If you sell all of your funds in:		The deferred sales charge is a set rate. It is deducted from the amount that you sell.
	Less than 2 years	5%	When you make a deposit, Co-operators pays your financial advisor a commission of 3%.
	2, but less than 3	of your sographed funds at Docombor 31 without paying a deferred sales of	
	3, but less than 4		
	4, but less than 5	2%	You can switch to units of other funds under the policy without paying a deferred sales charge.
	5, but less than 6	1%	
	After 6 years	0%	

There are no deferred sales charges.

No-load

2. Ongoing Fund Expense

The Management Expense Ratio (MER) includes the management fee and operating expenses of the fund. The MER includes the insurance cost for the guarantee. You do not pay these expenses directly. They affect you because they reduce the return you get on your investment. For details about how the guarantee works, see your Policy and Information Folder. For details on the MER, please see the Information Folder.

Surrender Charge Option

MER (annual rate as a % of the fund value)

Back-end load 2.79%

Trailing Commission

Co-operators Life Insurance Company pays your financial advisor a trailing commission for as long as you own segregated funds. It is for the services and advice your financial advisor provides you. The annual trailing commission of 0.40% is paid from the management fee and is based on the value of your fund assets.

3. Other Fees

You may pay other fees when you sell or transfer units of the fund.

Withdrawal service fee \$25 after the first withdrawal each

calendar year

Interfund transfer fee \$20 after the fourth interfund transfer

each calendar year

What if I change my mind?

You can change your mind within two business days of the earlier of the date you received confirmation or five business days after it is mailed. You have to tell us in writing (email, fax, or letter) that you want to cancel. The amount returned will be the lesser of the amount you invested or the value of the fund if it has gone down. The amount returned only applies to the specific transaction.

You can also change your mind about subsequent transactions you make under the policy within two business days from the date you received confirmation. In this case, the right to cancel only applies to the new transaction.

For more information

The summary may not contain all the information you need. Please read the Policy and Information Folder.

Co-operators Life Insurance Company 1900 Albert Street Regina, SK S4P 4K8

Phone: 1-800-454-8061

Co-operators Canadian Equity Fund

Co-operators Life Insurance Company | December 31, 2023



Quick Facts

Date fund created:	February 9, 1999
Total value on December 31, 2023:	\$187,498,000
Net Asset Value Per Unit:	\$453.30
Number of Units Outstanding:	836,316
Management Expense Ratio (MER):	2.52%
Portfolio Turnover Rate at December 31, 20	023: 19.88%
Minimum Investment:	\$25
Portfolio Manager:	Addenda Capital Inc.

What does the Fund invest in?

This fund invests in Canadian equities of medium to large sized companies.

Top 10 Holdings

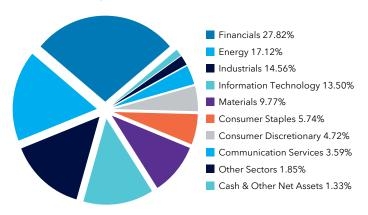
Toronto-Dominion Bank	6.04%
Canadian Natural Resources Ltd.	5.07%
Bank of Montreal	4.62%
Royal Bank of Canada	4.32%
Brookfield Corporation	4.32%
Constellation Software Inc.	4.29%
Barrick Gold Corporation	3.73%
Shopify Inc.	3.62%
Canadian Pacific Kansas City Limited	3.61%
Alimentation Couche-Tard Inc.	3.31%

The top 10 investments make up 42.93% of the fund.

Total number of investments: 56

Investment Segmentation

At December 31, 2023



How has the Fund performed?

This section tells you how the fund has performed over the past 10 year(s). Returns are after the MER has been deducted. It is important to note that this does not tell you how the fund will perform in the future.

Average Return

A person who invested \$1,000 in the fund 10 year(s) ago now has \$1,784.60. This works out to an average of 5.96% per year.

Year-by-year Returns

This chart shows how the fund has performed in each of the past 10 year(s). In the last 10 year(s) the fund was up in value 7 year(s) and down in value 3 year(s) of the 10.



How risky is it?

The value of your investments can go down. Please see the Information Folder for further details.



Are there any guarantees?

Co-operators Canadian Equity Fund

Co-operators Life Insurance Company | December 31, 2023



Who is this Fund for?

For investors seeking growth provided by capital appreciation of Canadian equities and with a long-term investment horizon. Investors should be comfortable with moderate ups and downs of the market.

How much does it cost?

The following shows the fees and expenses you could pay to buy, own and sell units of the fund.

1. Surrender Charges

Surrender Charge Option	What you pay		How it works
Back-end load	If you sell all of your funds in:		The deferred sales charge is a set rate. It is deducted from the amount that you sell.
	Less than 2 years	5%	When you make a deposit, Co-operators pays your financial advisor a commission of 3%.
	2, but less than 3	4%	If you have an RRSP or non-registered account you can withdraw 10% of the value of the units
	3, but less than 4	of your segregated funds at December 31 without paying a deferred sales	
	4, but less than 5	2%	You can switch to units of other funds under the policy without paying a deferred sales charge.
	5, but less than 6	1%	
	After 6 years	0%	

No-load

There are no deferred sales charges.

2. Ongoing Fund Expense

The Management Expense Ratio (MER) includes the management fee and operating expenses of the fund. The MER includes the insurance cost for the guarantee. You do not pay these expenses directly. They affect you because they reduce the return you get on your investment. For details about how the guarantee works, see your Policy and Information Folder. For details on the MER, please see the Information Folder.

Surrender Charge Option

MER (annual rate as a % of the fund value)

Back-end load 2.52%

Trailing Commission

Co-operators Life Insurance Company pays your financial advisor a trailing commission for as long as you own segregated funds. It is for the services and advice your financial advisor provides you. The annual trailing commission of 0.40% is paid from the management fee and is based on the value of your fund assets.

3. Other Fees

You may pay other fees when you sell or transfer units of the fund.

Withdrawal service fee \$25 after the first withdrawal each

calendar year

Interfund transfer fee \$20 after the fourth interfund transfer

each calendar year

What if I change my mind?

You can change your mind within two business days of the earlier of the date you received confirmation or five business days after it is mailed. You have to tell us in writing (email, fax, or letter) that you want to cancel. The amount returned will be the lesser of the amount you invested or the value of the fund if it has gone down. The amount returned only applies to the specific transaction.

You can also change your mind about subsequent transactions you make under the policy within two business days from the date you received confirmation. In this case, the right to cancel only applies to the new transaction.

For more information

The summary may not contain all the information you need. Please read the Policy and Information Folder.

Co-operators Life Insurance Company 1900 Albert Street Regina, SK S4P 4K8

Phone: 1-800-454-8061

Co-operators Canadian Resource Fund

Co-operators Life Insurance Company | December 31, 2023



Quick Facts

Date fund created:	January 18, 2000
Total value on December 31, 2023:	\$19,969,000
Net Asset Value Per Unit:	\$308.23
Number of Units Outstanding:	102,002
Management Expense Ratio (MER):	2.52%
Portfolio Turnover Rate at December 31, 20	023: 29.17%
Minimum Investment:	\$25
Portfolio Manager:	Addenda Capital Inc.

What does the Fund invest in?

This fund invests in equities of businesses involved in natural resources that fit the fund's view of sustainable investing.

Top 10 Holdings

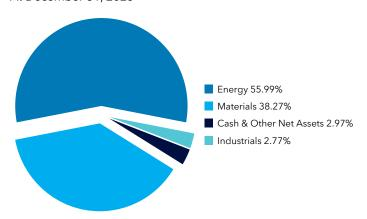
11.43%
8.82%
7.79%
7.61%
7.27%
6.51%
6.42%
5.09%
4.41%
4.40%

The top 10 investments make up 69.75% of the fund.

Total number of investments: 26

Investment Segmentation

At December 31, 2023



How has the Fund performed?

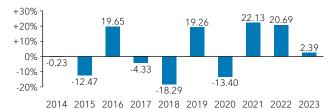
This section tells you how the fund has performed over the past 10 year(s). Returns are after the MER has been deducted. It is important to note that this does not tell you how the fund will perform in the future.

Average Return

A person who invested \$1,000 in the fund 10 year(s) ago now has \$1,273.00. This works out to an average of 2.44% per year.

Year-by-year Returns

This chart shows how the fund has performed in each of the past 10 year(s). In the last 10 year(s) the fund was up in value 5 year(s) and down in value 5 year(s) of the 10.



How risky is it?

The value of your investments can go down. Please see the Information Folder for further details.



Are there any guarantees?

Co-operators Canadian Resource Fund

Co-operators Life Insurance Company | December 31, 2023



Who is this Fund for?

For investors seeking growth provided by capital appreciation of Canadian equities focused on the energy and materials sectors and with a long-term investment horizon. Investors should be comfortable with above average ups and downs of the market.

How much does it cost?

The following shows the fees and expenses you could pay to buy, own and sell units of the fund.

1. Surrender Charges

Surrender Charge Option	What you pay		How it works
Back-end load	If you sell all of your funds in:		The deferred sales charge is a set rate. It is deducted from the amount that you sell.
	Less than 2 years	5%	When you make a deposit, Co-operators pays your financial advisor a commission of 3%.
	2, but less than 3	4%	If you have an RRSP or non-registered account you can withdraw 10% of the value of the units
	3, but less than 4	3%	of your segregated funds at December 31 without paying a deferred sales charge.
	4, but less than 5	2%	You can switch to units of other funds under the policy without paying a deferred sales charge.
	5, but less than 6	1%	
	After 6 years	0%	

No-load There are no deferred sales charges.

2. Ongoing Fund Expense

The Management Expense Ratio (MER) includes the management fee and operating expenses of the fund. The MER includes the insurance cost for the guarantee. You do not pay these expenses directly. They affect you because they reduce the return you get on your investment. For details about how the guarantee works, see your Policy and Information Folder. For details on the MER, please see the Information Folder.

Surrender Charge Option

MER (annual rate as a % of the fund value)

Back-end load 2.52%

Trailing Commission

Co-operators Life Insurance Company pays your financial advisor a trailing commission for as long as you own segregated funds. It is for the services and advice your financial advisor provides you. The annual trailing commission of 0.40% is paid from the management fee and is based on the value of your fund assets.

3. Other Fees

You may pay other fees when you sell or transfer units of the fund.

Withdrawal service fee \$25 after the first withdrawal each

calendar year

Interfund transfer fee \$20 after the fourth interfund transfer

each calendar year

What if I change my mind?

You can change your mind within two business days of the earlier of the date you received confirmation or five business days after it is mailed. You have to tell us in writing (email, fax, or letter) that you want to cancel. The amount returned will be the lesser of the amount you invested or the value of the fund if it has gone down. The amount returned only applies to the specific transaction.

You can also change your mind about subsequent transactions you make under the policy within two business days from the date you received confirmation. In this case, the right to cancel only applies to the new transaction.

For more information

The summary may not contain all the information you need. Please read the Policy and Information Folder.

Co-operators Life Insurance Company 1900 Albert Street Regina, SK S4P 4K8

Phone: 1-800-454-8061

Co-operators Fidelity True North® Fund

Co-operators Life Insurance Company December 31, 2023



Quick Facts

Date fund created:		October 1, 2003
Total value on December 31, 2	2023:	\$102,068,000
Net Asset Value Per Unit:		\$406.25
Number of Units Outstanding	:	499,204
Management Expense Ratio (N	MER):	3.07%
Portfolio Turnover Rate at June 30, 2023:		28.37%
Minimum Investment:		
Portfolio Manager:	Fidelity Investm	ents Canada ULC

What does the Fund invest in?

This fund invests in Canadian equity securities of small, medium and large sized companies. May invest up to 30% outside Canada.

Top 10 Holdings

<u> </u>	
Canadian National Railway Company	4.94%
Royal Bank of Canada	4.94%
Rogers Communications Inc.	3.86%
Toronto-Dominion Bank	3.83%
Canadian Natural Resources Ltd.	3.69%
Alimentation Couche-Tard Inc.	3.47%
Constellation Software Inc.	2.86%
Agnico Eagle Mines Ltd.	2.81%
Intact Financial Corporation	2.69%
TMX Group Limited	2.52%

The top 10 investments make up 35.61% of the fund.

Total number of investments: 138

Investment Segmentation

At December 31, 2023



How has the Fund performed?

This section tells you how the fund has performed over the past 10 year(s). Returns are after the MER has been deducted. It is important to note that this does not tell you how the fund will perform in the future.

Average Return

A person who invested \$1,000 in the fund 10 year(s) ago now has \$1,870.95. This works out to an average of 6.46% per year.

Year-by-year Returns

This chart shows how the fund has performed in each of the past 10 year(s). In the last 10 year(s) the fund was up in value 7 year(s) and down in value 3 year(s) of the 10.



How risky is it?

The value of your investments can go down. Please see the Information Folder for further details.



Are there any guarantees?

Co-operators Fidelity True North® Fund

Co-operators Life Insurance Company | December 31, 2023



Who is this Fund for?

For investors seeking growth provided by capital appreciation of Canadian equities and with a long-term investment horizon. Investors should be comfortable with moderate ups and downs of the market.

How much does it cost?

The following shows the fees and expenses you could pay to buy, own and sell units of the fund.

1. Surrender Charges

Surrender Charge Option	What you pay		How it works
Back-end load	If you sell all of your funds in:		The deferred sales charge is a set rate. It is deducted from the amount that you sell.
	Less than 2 years	5%	When you make a deposit, Co-operators pays your financial advisor a commission of 3%.
	2, but less than 3	4%	If you have an RRSP or non-registered account you can withdraw 10% of the value of the units
	3, but less than 4	3%	of your segregated funds at December 31 without paying a deferred sales charge.
	4, but less than 5	2%	You can switch to units of other funds under the policy without paying a deferred sales charge.
	5, but less than 6	1%	
	After 6 years	0%	

There are no deferred sales charges.

No-load

2. Ongoing Fund Expense

The Management Expense Ratio (MER) includes the management fee and operating expenses of the fund. The MER includes the insurance cost for the guarantee. You do not pay these expenses directly. They affect you because they reduce the return you get on your investment. For details about how the guarantee works, see your Policy and Information Folder. For details on the MER, please see the Information Folder.

Surrender Charge Option

MER (annual rate as a % of the fund value)

Back-end load 3.07%

Trailing Commission

Co-operators Life Insurance Company pays your financial advisor a trailing commission for as long as you own segregated funds. It is for the services and advice your financial advisor provides you. The annual trailing commission of 0.40% is paid from the management fee and is based on the value of your fund assets.

3. Other Fees

You may pay other fees when you sell or transfer units of the fund.

Withdrawal service fee \$25 after the first withdrawal each

calendar year

Interfund transfer fee \$20 after the fourth interfund transfer

each calendar year

What if I change my mind?

You can change your mind within two business days of the earlier of the date you received confirmation or five business days after it is mailed. You have to tell us in writing (email, fax, or letter) that you want to cancel. The amount returned will be the lesser of the amount you invested or the value of the fund if it has gone down. The amount returned only applies to the specific transaction.

You can also change your mind about subsequent transactions you make under the policy within two business days from the date you received confirmation. In this case, the right to cancel only applies to the new transaction.

For more information

The summary may not contain all the information you need. Please read the Policy and Information Folder.

Co-operators Life Insurance Company 1900 Albert Street Regina, SK S4P 4K8

Phone: 1-800-454-8061

Co-operators Mawer Canadian Equity Fund

Co-operators Life Insurance Company December 31, 2023



Quick Facts

Date fund created: November 1, 2012 Total value on December 31, 2023: \$136,308,000 Net Asset Value Per Unit: \$225.61 Number of Units Outstanding: 820,420 2.79% Management Expense Ratio (MER): Portfolio Turnover Rate at December 31, 2023: 24.07% Minimum Investment: \$25 Portfolio Manager:

Mawer Investment Management Ltd.

What does the Fund invest in?

This fund invests in Canadian equities of medium to large sized companies.

Top 10 Holdings

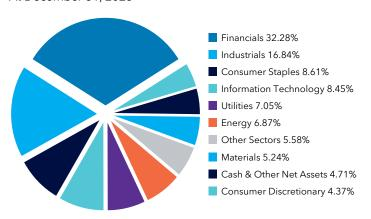
Royal Bank of Canada	5.12%
Canadian Natural Resources Ltd.	4.51%
Toronto-Dominion Bank	4.44%
Alimentation Couche-Tard Inc.	3.84%
Canadian Pacific Kansas City Limited	3.48%
CGI Group Inc.	3.46%
Bank of Montreal	3.22%
Brookfield Corporation	3.21%
Loblaw Companies Ltd.	3.07%
TMX Group Limited	3.05%

The top 10 investments make up 37.40% of the fund.

Total number of investments: 49

Investment Segmentation

At December 31, 2023



How has the Fund performed?

This section tells you how the fund has performed over the past 10 year(s). Returns are after the MER has been deducted. It is important to note that this does not tell you how the fund will perform in the future.

Average Return

A person who invested \$1,000 in the fund 10 year(s) ago now has \$1,774.97. This works out to an average of 5.91% per year.

Year-by-year Returns

This chart shows how the fund has performed in each of the past 10 year(s). In the last 10 year(s) the fund was up in value 7 year(s) and down in value 3 year(s) of the 10.



How risky is it?

The value of your investments can go down. Please see the Information Folder for further details.



Are there any guarantees?

Co-operators Mawer Canadian Equity Fund

Co-operators Life Insurance Company | December 31, 2023



Who is this Fund for?

For investors seeking growth provided by capital appreciation of Canadian equities and with a long-term investment horizon. Investors should be comfortable with moderate ups and downs of the market.

How much does it cost?

The following shows the fees and expenses you could pay to buy, own and sell units of the fund.

1. Surrender Charges

Surrender Charge Option	What you pay		How it works
Back-end load	If you sell all of your funds in:		The deferred sales charge is a set rate. It is deducted from the amount that you sell.
	Less than 2 years	5%	When you make a deposit, Co-operators pays your financial advisor a commission of 3%.
	2, but less than 3	4%	If you have an RRSP or non-registered account you can withdraw 10% of the value of the units
	3, but less than 4	3%	of your segregated funds at December 31 without paying a deferred sales charge.
	4, but less than 5	2%	You can switch to units of other funds under the policy without paying a deferred sales charge.
	5, but less than 6	1%	
	After 6 years	0%	

No-load

There are no deferred sales charges.

2. Ongoing Fund Expense

The Management Expense Ratio (MER) includes the management fee and operating expenses of the fund. The MER includes the insurance cost for the guarantee. You do not pay these expenses directly. They affect you because they reduce the return you get on your investment. For details about how the guarantee works, see your Policy and Information Folder. For details on the MER, please see the Information Folder.

Surrender Charge Option

MER (annual rate as a % of the fund value)

Back-end load 2.79%

Trailing Commission

Co-operators Life Insurance Company pays your financial advisor a trailing commission for as long as you own segregated funds. It is for the services and advice your financial advisor provides you. The annual trailing commission of 0.40% is paid from the management fee and is based on the value of your fund assets.

3. Other Fees

You may pay other fees when you sell or transfer units of the fund.

Withdrawal service fee \$25 after the first withdrawal each

calendar year

Interfund transfer fee \$20 after the fourth interfund transfer

each calendar year

What if I change my mind?

You can change your mind within two business days of the earlier of the date you received confirmation or five business days after it is mailed. You have to tell us in writing (email, fax, or letter) that you want to cancel. The amount returned will be the lesser of the amount you invested or the value of the fund if it has gone down. The amount returned only applies to the specific transaction.

You can also change your mind about subsequent transactions you make under the policy within two business days from the date you received confirmation. In this case, the right to cancel only applies to the new transaction.

For more information

The summary may not contain all the information you need. Please read the Policy and Information Folder.

Co-operators Life Insurance Company 1900 Albert Street Regina, SK S4P 4K8

Phone: 1-800-454-8061

Co-operators PH&N Dividend Fund

December 31, 2023 Co-operators Life Insurance Company



Quick Facts

Date fund created: December 20, 2021 Total value on December 31, 2023: \$39,849,000 Net Asset Value Per Unit: \$108.25 Number of Units Outstanding: 1,044,580 Management Expense Ratio (MER): 2.57% Portfolio Turnover Rate at December 31, 2023: 32.32% Minimum Investment: \$25 Portfolio Manager: RBC Global Asset Management Inc.

What does the Fund invest in?

This fund invests in primarily dividend paying or income producing Canadian securities.

Top 10 Holdings

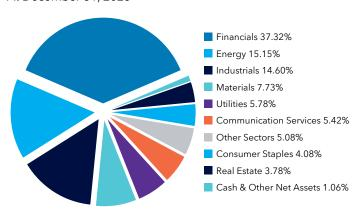
7.73%
6.42%
5.25%
4.24%
4.18%
4.00%
3.91%
3.42%
2.89%
2.86%

The top 10 investments make up 44.90% of the fund.

Total number of investments: 56

Investment Segmentation

At December 31, 2023



How has the Fund performed?

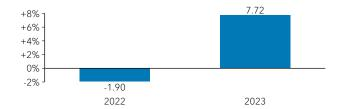
This section tells you how the fund has performed over the past 2 year(s). Returns are after the MER has been deducted. It is important to note that this does not tell you how the fund will perform in the future.

Average Return

A person who invested \$1,000 in the fund 2 year(s) ago now has \$1,056.79. This works out to an average of 2.80% per year.

Year-by-year Returns

This chart shows how the fund has performed in each of the past 2 year(s). In the last 2 year(s) the fund was up in value 1 year(s) and down in value 1 year(s) of the 2.



How risky is it?

The value of your investments can go down. Please see the Information Folder for further details.



Are there any guarantees?

Co-operators PH&N Dividend Fund

Co-operators Life Insurance Company | December 31, 2023



Who is this Fund for?

For investors seeking income and growth provided by capital appreciation of Canadian equities and with a medium to long-term investment horizon. Investors should be comfortable with moderate ups and downs of the market.

How much does it cost?

The following shows the fees and expenses you could pay to buy, own and sell units of the fund.

1. Surrender Charges

Surrender Charge Option	What you pay		How it works
Back-end load	If you sell all of your funds in:		The deferred sales charge is a set rate. It is deducted from the amount that you sell.
	Less than 2 years	5%	When you make a deposit, Co-operators pays your financial advisor a commission of 3%.
2, but less than 3 4% If you have an RRSP or non-registered account you can withdraw 10 3, but less than 4 3% of your segregated funds at December 31 without paying a deferred	If you have an RRSP or non-registered account you can withdraw 10% of the value of the units		
	of your segregated funds at December 31 without paying a deferred sales charge.		
	4, but less than 5	2%	You can switch to units of other funds under the policy without paying a deferred sales charge.
	5, but less than 6	1%	
	After 6 years	0%	

No-load There are no deferred sales charges.

2. Ongoing Fund Expense

The Management Expense Ratio (MER) includes the management fee and operating expenses of the fund. The MER includes the insurance cost for the guarantee. You do not pay these expenses directly. They affect you because they reduce the return you get on your investment. For details about how the guarantee works, see your Policy and Information Folder. For details on the MER, please see the Information Folder.

Surrender Charge Option

MER (annual rate as a % of the fund value)

Back-end load 2.57%

Trailing Commission

Co-operators Life Insurance Company pays your financial advisor a trailing commission for as long as you own segregated funds. It is for the services and advice your financial advisor provides you. The annual trailing commission of 0.40% is paid from the management fee and is based on the value of your fund assets.

3. Other Fees

You may pay other fees when you sell or transfer units of the fund.

Withdrawal service fee \$25 after the first withdrawal each

calendar year

Interfund transfer fee \$20 after the fourth interfund transfer

each calendar year

What if I change my mind?

You can change your mind within two business days of the earlier of the date you received confirmation or five business days after it is mailed. You have to tell us in writing (email, fax, or letter) that you want to cancel. The amount returned will be the lesser of the amount you invested or the value of the fund if it has gone down. The amount returned only applies to the specific transaction.

You can also change your mind about subsequent transactions you make under the policy within two business days from the date you received confirmation. In this case, the right to cancel only applies to the new transaction.

For more information

The summary may not contain all the information you need. Please read the Policy and Information Folder.

Co-operators Life Insurance Company 1900 Albert Street Regina, SK S4P 4K8

Phone: 1-800-454-8061

Co-operators Fidelity Global Fund

Co-operators Life Insurance Company | December 31, 2023



Quick Facts

Date fund created:	October 1, 2003	
Total value on December 31, 2	2023:	\$57,837,000
Net Asset Value Per Unit:		\$259.71
Number of Units Outstanding	:	260,633
Management Expense Ratio (I	3.45%	
Portfolio Turnover Rate at Mar	ch 31, 2023:	26.97%
Minimum Investment:		\$25
Portfolio Manager:	Fidelity Investm	nents Canada ULC

What does the Fund invest in?

This fund invests in equities of small, medium and large sized companies located anywhere in the world.

Top 10 Holdings

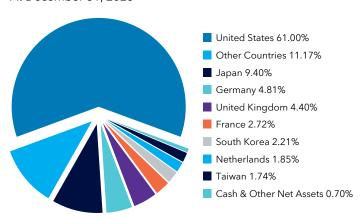
Microsoft Corporation	5.53%
Alphabet Inc.	3.12%
Amazon.com Inc.	2.86%
UnitedHealth Group Inc.	2.17%
JPMorgan Chase & Co.	2.04%
Mastercard Incorporated	1.96%
Cencora, Inc.	1.86%
HCA Healthcare Inc.	1.62%
E.ON SE	1.58%
TDK Corporation	1.53%

The top 10 investments make up 24.27% of the fund.

Total number of investments: 109

Investment Segmentation

At December 31, 2023



How has the Fund performed?

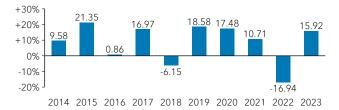
This section tells you how the fund has performed over the past 10 year(s). Returns are after the MER has been deducted. It is important to note that this does not tell you how the fund will perform in the future.

Average Return

A person who invested \$1,000 in the fund 10 year(s) ago now has \$2,186.07. This works out to an average of 8.14% per year.

Year-by-year Returns

This chart shows how the fund has performed in each of the past 10 year(s). In the last 10 year(s) the fund was up in value 8 year(s) and down in value 2 year(s) of the 10.



How risky is it?

The value of your investments can go down. Please see the Information Folder for further details.



Are there any guarantees?

Co-operators Fidelity Global Fund

Co-operators Life Insurance Company | December 31, 2023



Who is this Fund for?

For investors seeking growth in a broad range of foreign equities in countries around the world and with a long-term investment horizon. Investors should be comfortable with moderate ups and downs of the market.

How much does it cost?

The following shows the fees and expenses you could pay to buy, own and sell units of the fund.

1. Surrender Charges

Surrender Charge Option	What you pay		How it works
Back-end load	If you sell all of your funds in:		The deferred sales charge is a set rate. It is deducted from the amount that you sell.
	Less than 2 years	5%	When you make a deposit, Co-operators pays your financial advisor a commission of 3%.
	2, but less than 3	 4% If you have an RRSP or non-registered account you can withdraw 10% of the value of the unit of your segregated funds at December 31 without paying a deferred sales charge. 	
	3, but less than 4		
	4, but less than 5	2%	You can switch to units of other funds under the policy without paying a deferred sales charge.
	5, but less than 6	1%	
	After 6 years	0%	

There are no deferred sales charges.

2. Ongoing Fund Expense

The Management Expense Ratio (MER) includes the management fee and operating expenses of the fund. The MER includes the insurance cost for the guarantee. You do not pay these expenses directly. They affect you because they reduce the return you get on your investment. For details about how the guarantee works, see your Policy and Information Folder. For details on the MER, please see the Information Folder.

Surrender Charge Option

MER (annual rate as a % of the fund value)

Back-end load 3.45%

Trailing Commission

No-load

Co-operators Life Insurance Company pays your financial advisor a trailing commission for as long as you own segregated funds. It is for the services and advice your financial advisor provides you. The annual trailing commission of 0.40% is paid from the management fee and is based on the value of your fund assets.

3. Other Fees

You may pay other fees when you sell or transfer units of the fund.

Withdrawal service fee \$25 after the first withdrawal each

calendar year

Interfund transfer fee \$20 after the fourth interfund transfer

each calendar year

What if I change my mind?

You can change your mind within two business days of the earlier of the date you received confirmation or five business days after it is mailed. You have to tell us in writing (email, fax, or letter) that you want to cancel. The amount returned will be the lesser of the amount you invested or the value of the fund if it has gone down. The amount returned only applies to the specific transaction.

You can also change your mind about subsequent transactions you make under the policy within two business days from the date you received confirmation. In this case, the right to cancel only applies to the new transaction.

For more information

The summary may not contain all the information you need. Please read the Policy and Information Folder.

Co-operators Life Insurance Company 1900 Albert Street Regina, SK S4P 4K8

Phone: 1-800-454-8061

Co-operators Global Equity Fund

Co-operators Life Insurance Company | December 31, 2023



Quick Facts

Date fund created: December 22, 2014
Total value on December 31, 2023: \$26,886,000
Net Asset Value Per Unit: \$95.27
Number of Units Outstanding: 282,409
Management Expense Ratio (MER): 3.00%
Portfolio Turnover Rate at December 31, 2023: 32.21%
Minimum Investment: \$25

Addenda Capital Inc.

What does the Fund invest in?

This fund invests in equity securities of medium to large sized companies throughout the world that fit the fund's view of sustainable investing.

Top 10 Holdings

Portfolio Manager:

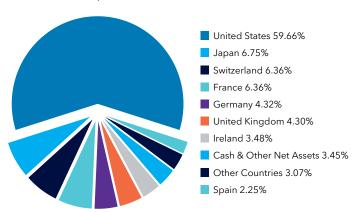
<u> </u>	
Microsoft Corporation	3.68%
Visa Inc.	3.18%
Unitedhealth Group Inc.	3.15%
Alphabet Inc.	3.12%
Fiserv, Inc.	2.92%
Thermo Fisher Scientific Inc.	2.88%
Booking Holdings Inc.	2.70%
IQVIA Holdings Inc.	2.64%
Middleby Corporation	2.56%
Grifols, S.A.	2.33%

The top 10 investments make up 29.16% of the fund.

Total number of investments: 52

Investment Segmentation

At December 31, 2023



How has the Fund performed?

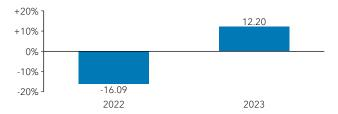
This section tells you how the fund has performed over the past 2 year(s). Returns are after the MER has been deducted. It is important to note that this does not tell you how the fund will perform in the future.

Average Return

A person who invested \$1,000 in the fund 2 year(s) ago now has \$941.52. This works out to an average of -2.97% per year.

Year-by-year Returns

This chart shows how the fund has performed in each of the past 2 year(s). In the last 2 year(s) the fund was up in value 1 year(s) and down in value 1 year(s) of the 2.



How risky is it?

The value of your investments can go down. Please see the Information Folder for further details.



Are there any guarantees?

Co-operators Global Equity Fund

Co-operators Life Insurance Company December 31, 2023



Who is this Fund for?

For investors seeking growth over a long-term investment horizon and who want to invest in a broad range of sustainable equities in countries throughout the world. Investors should be comfortable with moderate ups and downs of the market.

How much does it cost?

The following shows the fees and expenses you could pay to buy, own and sell units of the fund.

1. Surrender Charges

Surrender Charge Option	What you pay		How it works
Back-end load	If you sell all of your funds in:		The deferred sales charge is a set rate. It is deducted from the amount that you sell.
	Less than 2 years	5%	When you make a deposit, Co-operators pays your financial advisor a commission of 3%.
	2, but less than 3	4%	If you have an RRSP or non-registered account you can withdraw 10% of the value of the units
	3, but less than 4	of your segregated funds at December 31 without paying a deferred sales charge.	
	4, but less than 5	2%	You can switch to units of other funds under the policy without paying a deferred sales charge.
	5, but less than 6	1%	
	After 6 years	0%	

No-load

There are no deferred sales charges.

2. Ongoing Fund Expense

The Management Expense Ratio (MER) includes the management fee and operating expenses of the fund. The MER includes the insurance cost for the guarantee. You do not pay these expenses directly. They affect you because they reduce the return you get on your investment. For details about how the guarantee works, see your Policy and Information Folder. For details on the MER, please see the Information Folder.

Surrender Charge Option

MER (annual rate as a % of the fund value)

Back-end load 3.00%

Trailing Commission

Co-operators Life Insurance Company pays your financial advisor a trailing commission for as long as you own segregated funds. It is for the services and advice your financial advisor provides you. The annual trailing commission of 0.40% is paid from the management fee and is based on the value of your fund assets.

3. Other Fees

You may pay other fees when you sell or transfer units of the fund.

Withdrawal service fee \$25 after the first withdrawal each

calendar year

Interfund transfer fee \$20 after the fourth interfund transfer

each calendar year

What if I change my mind?

You can change your mind within two business days of the earlier of the date you received confirmation or five business days after it is mailed. You have to tell us in writing (email, fax, or letter) that you want to cancel. The amount returned will be the lesser of the amount you invested or the value of the fund if it has gone down. The amount returned only applies to the specific transaction.

You can also change your mind about subsequent transactions you make under the policy within two business days from the date you received confirmation. In this case, the right to cancel only applies to the new transaction.

For more information

The summary may not contain all the information you need. Please read the Policy and Information Folder.

Co-operators Life Insurance Company 1900 Albert Street Regina, SK S4P 4K8

Phone: 1-800-454-8061

Co-operators International Equity Fund

Co-operators Life Insurance Company | December 31, 2023



Quick Facts

Date fund created:	December 20, 2021
Total value on December 31, 2023:	\$2,986,000
Net Asset Value Per Unit:	\$91.59
Number of Units Outstanding:	31,947
Management Expense Ratio (MER):	3.00%
Portfolio Turnover Rate at December 31, 20	023: 102.71%
Minimum Investment:	\$25
Portfolio Manager:	Addenda Capital Inc.

What does the Fund invest in?

This fund invests in equity securities of medium to large sized companies generally located outside of Canada and the United States that fit the fund's view of sustainable investing.

Top 10 Holdings

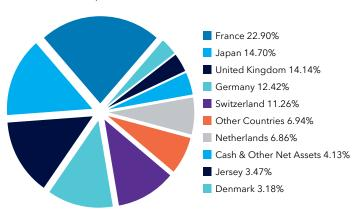
Addenda Money Market Liquidity Pooled Fund	4.11%
Schneider Electric S.A.	3.75%
SAP SE	3.57%
RELX Group plc	3.50%
Experian plc	3.48%
Air Liquide	3.25%
Novo Nordisk A/S	3.19%
LVMH Moet Hennessy Louis Vuitton SE	3.17%
Bunzl plc	3.00%
Compagnie Financière Richemont SA	2.95%

The top 10 investments make up 33.97% of the fund.

Total number of investments: 42

Investment Segmentation

At December 31, 2023



How has the Fund performed?

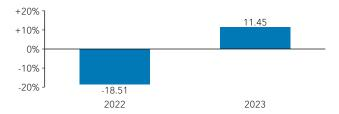
This section tells you how the fund has performed over the past 2 year(s). Returns are after the MER has been deducted. It is important to note that this does not tell you how the fund will perform in the future.

Average Return

A person who invested \$1,000 in the fund 2 year(s) ago now has \$908.21. This works out to an average of -4.70% per year.

Year-by-year Returns

This chart shows how the fund has performed in each of the past 2 year(s). In the last 2 year(s) the fund was up in value 1 year(s) and down in value 1 year(s) of the 2.



How risky is it?

The value of your investments can go down. Please see the Information Folder for further details.



Are there any guarantees?

Co-operators International Equity Fund

Co-operators Life Insurance Company | December 31, 2023



Who is this Fund for?

For investors seeking growth over a long-term investment horizon and who want to invest in a broad range of sustainable equities in countries primarily outside of North America. Investors should be comfortable with moderate ups and downs of the market.

How much does it cost?

The following shows the fees and expenses you could pay to buy, own and sell units of the fund.

1. Surrender Charges

Surrender Charge Option	What you pay		How it works
Back-end load	If you sell all of your funds in:		The deferred sales charge is a set rate. It is deducted from the amount that you sell.
	Less than 2 years	5%	When you make a deposit, Co-operators pays your financial advisor a commission of 3%.
	2, but less than 3	 4% If you have an RRSP or non-registered account you can withdraw 10% of the value of the unit of your segregated funds at December 31 without paying a deferred sales charge. 	
	3, but less than 4		
	4, but less than 5	2%	You can switch to units of other funds under the policy without paying a deferred sales charge.
	5, but less than 6	1%	
	After 6 years	0%	

There are no deferred sales charges.

2. Ongoing Fund Expense

The Management Expense Ratio (MER) includes the management fee and operating expenses of the fund. The MER includes the insurance cost for the guarantee. You do not pay these expenses directly. They affect you because they reduce the return you get on your investment. For details about how the guarantee works, see your Policy and Information Folder. For details on the MER, please see the Information Folder.

Surrender Charge Option

MER (annual rate as a % of the fund value)

Back-end load 3.00%

Trailing Commission

No-load

Co-operators Life Insurance Company pays your financial advisor a trailing commission for as long as you own segregated funds. It is for the services and advice your financial advisor provides you. The annual trailing commission of 0.40% is paid from the management fee and is based on the value of your fund assets.

3. Other Fees

You may pay other fees when you sell or transfer units of the fund.

Withdrawal service fee \$25 after the first withdrawal each

calendar year

Interfund transfer fee \$20 after the fourth interfund transfer

each calendar year

What if I change my mind?

You can change your mind within two business days of the earlier of the date you received confirmation or five business days after it is mailed. You have to tell us in writing (email, fax, or letter) that you want to cancel. The amount returned will be the lesser of the amount you invested or the value of the fund if it has gone down. The amount returned only applies to the specific transaction.

You can also change your mind about subsequent transactions you make under the policy within two business days from the date you received confirmation. In this case, the right to cancel only applies to the new transaction.

For more information

The summary may not contain all the information you need. Please read the Policy and Information Folder.

Co-operators Life Insurance Company 1900 Albert Street Regina, SK S4P 4K8

Phone: 1-800-454-8061

Co-operators Mawer International Equity Fund

Co-operators Life Insurance Company | December 31, 2023



Quick Facts

Date fund created: November 1, 2012

Total value on December 31, 2023: \$179,084,000

Net Asset Value Per Unit: \$209.75

Number of Units Outstanding: 1,550,195

Management Expense Ratio (MER): 2.95%

Portfolio Turnover Rate at December 31, 2023: 18.59%

Minimum Investment: \$25

Mawer Investment Management Ltd.

What does the Fund invest in?

This fund invests in equity securities of medium to large sized companies generally located outside of Canada and the United States.

Top 10 Holdings

Portfolio Manager:

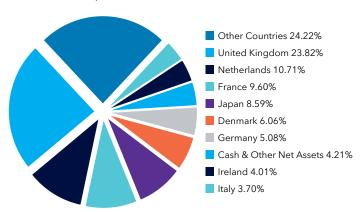
1 9	
AON plc	4.01%
Wolters Kluwer N.V.	3.93%
RELX Group plc	3.79%
Taiwan Semiconductor Manufacturing Company Ltd.	3.49%
Bunzl plc	3.38%
Compass Group	2.98%
Deutsche Boerse AG	2.84%
Novo Nordisk A/S	2.81%
HDFC Bank Ltd.	2.61%
Ashtead Group plc	2.54%

The top 10 investments make up 32.38% of the fund.

Total number of investments: 64

Investment Segmentation

At December 31, 2023



How has the Fund performed?

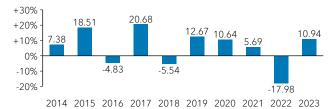
This section tells you how the fund has performed over the past 10 year(s). Returns are after the MER has been deducted. It is important to note that this does not tell you how the fund will perform in the future.

Average Return

A person who invested \$1,000 in the fund 10 year(s) ago now has \$1,654.97. This works out to an average of 5.17% per year.

Year-by-year Returns

This chart shows how the fund has performed in each of the past 10 year(s). In the last 10 year(s) the fund was up in value 7 year(s) and down in value 3 year(s) of the 10.



How risky is it?

The value of your investments can go down. Please see the Information Folder for further details.



Are there any guarantees?

Co-operators Mawer International Equity Fund

Co-operators Life Insurance Company | December 31, 2023



Who is this Fund for?

For investors seeking growth in a broad range of primarily non-North American equities and with a long-term investment horizon. Investors should be comfortable with moderate ups and downs of the market.

How much does it cost?

The following shows the fees and expenses you could pay to buy, own and sell units of the fund.

1. Surrender Charges

Surrender Charge Option	What you pay		How it works
Back-end load	If you sell all of your funds in:		The deferred sales charge is a set rate. It is deducted from the amount that you sell.
	Less than 2 years	5%	When you make a deposit, Co-operators pays your financial advisor a commission of 3%.
2, but less than 3 4% If you have an RRSP or non-registered account you can withdraw 10 3, but less than 4 3% of your segregated funds at December 31 without paying a deferre	If you have an RRSP or non-registered account you can withdraw 10% of the value of the units		
	of your segregated funds at December 31 without paying a deferred sales charge.		
	4, but less than 5	2%	You can switch to units of other funds under the policy without paying a deferred sales charge.
	5, but less than 6	1%	
	After 6 years	0%	

There are no deferred sales charges.

No-load

2. Ongoing Fund Expense

The Management Expense Ratio (MER) includes the management fee and operating expenses of the fund. The MER includes the insurance cost for the guarantee. You do not pay these expenses directly. They affect you because they reduce the return you get on your investment. For details about how the guarantee works, see your Policy and Information Folder. For details on the MER, please see the Information Folder.

Surrender Charge Option

MER (annual rate as a % of the fund value)

Back-end load 2.95%

Trailing Commission

Co-operators Life Insurance Company pays your financial advisor a trailing commission for as long as you own segregated funds. It is for the services and advice your financial advisor provides you. The annual trailing commission of 0.40% is paid from the management fee and is based on the value of your fund assets.

3. Other Fees

You may pay other fees when you sell or transfer units of the fund.

Withdrawal service fee \$25 after the first withdrawal each

calendar year

Interfund transfer fee \$20 after the fourth interfund transfer

each calendar year

What if I change my mind?

You can change your mind within two business days of the earlier of the date you received confirmation or five business days after it is mailed. You have to tell us in writing (email, fax, or letter) that you want to cancel. The amount returned will be the lesser of the amount you invested or the value of the fund if it has gone down. The amount returned only applies to the specific transaction.

You can also change your mind about subsequent transactions you make under the policy within two business days from the date you received confirmation. In this case, the right to cancel only applies to the new transaction.

For more information

The summary may not contain all the information you need. Please read the Policy and Information Folder.

Co-operators Life Insurance Company 1900 Albert Street Regina, SK S4P 4K8

Phone: 1-800-454-8061

Co-operators Mawer U.S. Equity Fund

Co-operators Life Insurance Company | December 31, 2023



co-operators life insurance company | December :

Quick Facts

Date fund created: December 20, 2021

Total value on December 31, 2023: \$26,864,000

Net Asset Value Per Unit: \$99.73

Number of Units Outstanding: 288,064

Management Expense Ratio (MER): 2.56%

Portfolio Turnover Rate at December 31, 2023: 11.08%

Minimum Investment: \$25

Mawer Investment Management Ltd.

What does the Fund invest in?

This fund invests in equities of medium to large sized companies located in the United States.

Top 10 Holdings

Portfolio Manager:

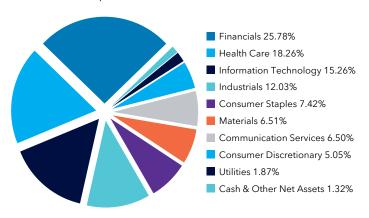
Microsoft Corporation	4.92%
Amphenol Corporation	4.63%
Visa Inc.	4.47%
Marsh & McLennan Companies Inc.	4.28%
Alphabet Inc.	3.70%
Verisk Analytics, Inc.	3.39%
Arthur J. Gallagher & Co.	3.32%
CME Group Inc.	3.28%
Waters Corporation	3.07%
Procter & Gamble Company	2.97%

The top 10 investments make up 38.03% of the fund.

Total number of investments: 58

Investment Segmentation

At December 31, 2023



How has the Fund performed?

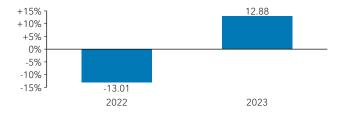
This section tells you how the fund has performed over the past 2 year(s). Returns are after the MER has been deducted. It is important to note that this does not tell you how the fund will perform in the future.

Average Return

A person who invested \$1,000 in the fund 2 year(s) ago now has \$982.00. This works out to an average of -0.90% per year.

Year-by-year Returns

This chart shows how the fund has performed in each of the past 2 year(s). In the last 2 year(s) the fund was up in value 1 year(s) and down in value 1 year(s) of the 2.



How risky is it?

The value of your investments can go down. Please see the Information Folder for further details.



Are there any guarantees?

Co-operators Mawer U.S. Equity Fund

Co-operators Life Insurance Company | December 31, 2023



Who is this Fund for?

For investors seeking growth with a long-term investment horizon and who want to invest primarily in equities of large companies based in the United States. Investors should be comfortable with moderate ups and downs of the market.

How much does it cost?

The following shows the fees and expenses you could pay to buy, own and sell units of the fund.

1. Surrender Charges

Surrender Charge Option	What you pay		How it works		
Back-end load	If you sell all of your funds in:		The deferred sales charge is a set rate. It is deducted from the amount that you sell.		
	Less than 2 years	5%	When you make a deposit, Co-operators pays your financial advisor a commission of 3%.		
	3, but less than 4	3%	of your segregated funds at December 31 without paying a deferred sales charge.		
	4, but less than 5	2%	You can switch to units of other funds under the policy without paying a deferred sales charge.		
	5, but less than 6	1%			
	After 6 years	0%			

No-load

There are no deferred sales charges.

2. Ongoing Fund Expense

The Management Expense Ratio (MER) includes the management fee and operating expenses of the fund. The MER includes the insurance cost for the guarantee. You do not pay these expenses directly. They affect you because they reduce the return you get on your investment. For details about how the guarantee works, see your Policy and Information Folder. For details on the MER, please see the Information Folder.

Surrender Charge Option

MER (annual rate as a % of the fund value)

Back-end load 2.56%

Trailing Commission

Co-operators Life Insurance Company pays your financial advisor a trailing commission for as long as you own segregated funds. It is for the services and advice your financial advisor provides you. The annual trailing commission of 0.40% is paid from the management fee and is based on the value of your fund assets.

3. Other Fees

You may pay other fees when you sell or transfer units of the fund.

Withdrawal service fee \$25 after the first withdrawal each

calendar year

Interfund transfer fee \$20 after the fourth interfund transfer

each calendar year

What if I change my mind?

You can change your mind within two business days of the earlier of the date you received confirmation or five business days after it is mailed. You have to tell us in writing (email, fax, or letter) that you want to cancel. The amount returned will be the lesser of the amount you invested or the value of the fund if it has gone down. The amount returned only applies to the specific transaction.

You can also change your mind about subsequent transactions you make under the policy within two business days from the date you received confirmation. In this case, the right to cancel only applies to the new transaction.

For more information

The summary may not contain all the information you need. Please read the Policy and Information Folder.

Co-operators Life Insurance Company 1900 Albert Street Regina, SK S4P 4K8

Phone: 1-800-454-8061

FUND FACTS Versatile Asset® II Co-operators U.S. Equity Fund

Co-operators Life Insurance Company | December 31, 2023



Quick Facts

Date fund created:	February 9, 1999
Total value on December 31, 2023:	\$114,239,000
Net Asset Value Per Unit:	\$219.52
Number of Units Outstanding:	553,461
Management Expense Ratio (MER):	2.51%
Portfolio Turnover Rate at December 31, 20	23: 13.98%
Minimum Investment:	\$25
Portfolio Manager:	Addenda Capital Inc.

What does the Fund invest in?

This fund invests in equities of medium to large sized companies located in the United States that fit the fund's view of sustainable investing.

Top 10 Holdings

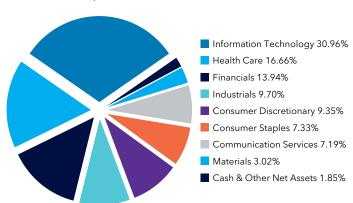
1 9	
Broadcom Inc.	7.32%
Microsoft Corporation	7.07%
Apple Inc.	6.67%
Alphabet Inc.	4.74%
Visa Inc.	3.13%
UnitedHealth Group Inc.	3.04%
TJX Companies Inc.	3.01%
Costco Wholesale Corporation	3.00%
Adobe Inc.	2.97%
Thermo Fisher Scientific Inc.	2.74%

The top 10 investments make up 43.69% of the fund.

Total number of investments: 48

Investment Segmentation

At December 31, 2023



How has the Fund performed?

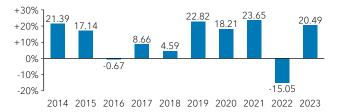
This section tells you how the fund has performed over the past 10 year(s). Returns are after the MER has been deducted. It is important to note that this does not tell you how the fund will perform in the future.

Average Return

A person who invested \$1,000 in the fund 10 year(s) ago now has \$2,949.22. This works out to an average of 11.42% per year.

Year-by-year Returns

This chart shows how the fund has performed in each of the past 10 year(s). In the last 10 year(s) the fund was up in value 8 year(s) and down in value 2 year(s) of the 10.



How risky is it?

The value of your investments can go down. Please see the Information Folder for further details.



Are there any guarantees?

FUND FACTS Versatile Asset® II Co-operators U.S. Equity Fund

co-operators
Investing in your future. Together.

Co-operators Life Insurance Company | December 31, 2023

Who is this Fund for?

For investors seeking growth with a long-term investment horizon and who want to invest primarily in equities of large companies based in the United States. Investors should be comfortable with moderate ups and downs of the market.

How much does it cost?

The following shows the fees and expenses you could pay to buy, own and sell units of the fund.

1. Surrender Charges

Surrender Charge Option What you pay			How it works		
Back-end load	If you sell all of your funds in:		The deferred sales charge is a set rate. It is deducted from the amount that you sell.		
	Less than 2 years	5%	When you make a deposit, Co-operators pays your financial advisor a commission of 3%.		
3, but less tha	2, but less than 3	4%	If you have an RRSP or non-registered account you can withdraw 10% of the value of the units		
	3, but less than 4	3%	of your segregated funds at December 31 without paying a deferred sales charge.		
	4, but less than 5	2%	You can switch to units of other funds under the policy without paying a deferred sales charge.		
	5, but less than 6	1%			
	After 6 years	0%			

No-load There are no deferred sales charges.

2. Ongoing Fund Expense

The Management Expense Ratio (MER) includes the management fee and operating expenses of the fund. The MER includes the insurance cost for the guarantee. You do not pay these expenses directly. They affect you because they reduce the return you get on your investment. For details about how the guarantee works, see your Policy and Information Folder. For details on the MER, please see the Information Folder.

_			~
Surrence	ler (.	harge (Ontion

MER (annual rate as a % of the fund value)

Back-end load 2.51%

Trailing Commission

Co-operators Life Insurance Company pays your financial advisor a trailing commission for as long as you own segregated funds. It is for the services and advice your financial advisor provides you. The annual trailing commission of 0.40% is paid from the management fee and is based on the value of your fund assets.

3. Other Fees

You may pay other fees when you sell or transfer units of the fund.

Withdrawal service fee \$25 after the first withdrawal each

calendar year

Interfund transfer fee \$20 after the fourth interfund transfer

each calendar year

What if I change my mind?

You can change your mind within two business days of the earlier of the date you received confirmation or five business days after it is mailed. You have to tell us in writing (email, fax, or letter) that you want to cancel. The amount returned will be the lesser of the amount you invested or the value of the fund if it has gone down. The amount returned only applies to the specific transaction.

You can also change your mind about subsequent transactions you make under the policy within two business days from the date you received confirmation. In this case, the right to cancel only applies to the new transaction.

For more information

The summary may not contain all the information you need. Please read the Policy and Information Folder.

Co-operators Life Insurance Company 1900 Albert Street Regina, SK S4P 4K8

Phone: 1-800-454-8061